

international relations & cooperation

Department: International Relations and Cooperation **REPUBLIC OF SOUTH AFRICA**

A better South Africa A better Africa A better world

www.dirco.gov.za





Minister Maite Nkoana-Mashabane Minister of International Relations and Cooperation

FOREWORD

This Annual Performance Plan (APP) for the period 2017 to 2018 details the programmatic activities that the department will undertake during the reporting period in pursuit of its 2015 – 2020 Strategic Plan's objectives. Through this APP, we will continue to contribute towards achieving the 2014 – 2019 Medium Term Strategic Framework targets as well as the National Development Plan's (NDP) Vision 2030.

I must therefore underscore that our foreign policy finds its expression from the NDP and is based on our shared values of Ubuntu as well as our national interests. Thus, South Africa's diplomacy of Ubuntu enjoins us to utilise our foreign policy as an instrument to eradicate poverty, reduce inequality and create jobs for South Africans while contributing to the betterment of the lives of others in the region, the continent and the globe.

Key in realising our aspirations, is the need to build an inclusive and resilient economy wherein all South Africans are able to benefit through partnerships and collaborations with international partners. This APP also provides an assessment of the climate within which we operate and I am confident that there is enhanced comprehension across the department regarding the link between the delivery environment and how we plan to achieve our set objectives.

In this regard, we are conscious that the Department of International Relations and Cooperation (DIRCO) operates within a highly dynamic and challenging environment which at times is unpredictable. This global environment is characterised by rising populism as well as insecurity. I must, however, underscore that our foreign-policy principles remain the same.

We are an African country whose foreign policy promotes good neighbourliness and shared prosperity. This enjoins us to utilise our chairship of the Southern African Development Community (SADC) from August 2017 to focus on programmes which will expedite the regional integration agenda. We therefore aim to bolster regional industrialisation and build manufacturing capabilities. Moreover, we will focus on economic diversification to give impetus to the creation of much-needed jobs in the country.

We undertake to continue the implementation of the SADC-Common Market for Eastern and Southern Africa-East African Community Free Trade Area that was launched in June 2015. These regional mechanisms are providing us with requisite momentum for the conclusion of the Continental Free Trade Agreement negotiations in 2017 in order to enhance intra-Africa trade and stimulate continental prosperity.

Similarly, our efforts will be directed in supporting the continental body, the African Union (AU), and the new Chair of the commission. Our priority is to safeguard and build on the achievements recorded under the commission chairship of Dr Nkosazana Dlamini Zuma. Key to these achievements have been the promotion

2





of human rights, particularly the rights of women and children, and strengthening the organisation by instituting policies to make it more self-reliant.

We have a shared vision as Africans, which is the AU's Agenda 2063, and we must therefore ensure that intracontinental and inter-continental cooperation propel us to move with speed towards the Africa we aspire in 2063.

It is within this context that we are committed to contribute towards the realisation of a peaceful, stable and prosperous continent central to our foreign policy. We will continue with our efforts of creating an enabling environment through the supporting of peace missions and peace efforts on the continent.

The African Agenda therefore remains high in our collaboration efforts and cooperation with countries of the South, the North and at global level. To this end

and in complementing our traditional relations and partnerships, we will continue to leverage on relations and opportunities with our BRICS partners for the benefit of the African continent.

During the reporting period, we envisage to launch the temporary domicile of the BRICS Bank Africa Regional Centre in Johannesburg. The New Development Bank has already demonstrated capacity to fund infrastructure development in member states in just a short time since its operation. We are confident that, in line with its founding principles, it will soon be a preferred funding partner for other countries and regions.

In the wake of changing global realities and norms, our efforts will further be concerted in maintaining and strengthening our trade relations with our traditional partners in the developed North. Despite continued challenges in Europe and elsewhere, countries of the North have remained supportive of our national developmental agendas and have maintained their status as South Africa's biggest trade partners.

There is general consensus that the current global environment is not sufficiently responsive to the needs of all our people. Both our partners in the North and the global South share the responsibility to expedite the reform of global governance institutions, including the financial architecture, which has become a source of increased inequalities, among others.

We believe that our global priorities will be better pursued when we continue to strengthen our bilateral relations. The plan therefore identifies bilateral mechanisms as important aspects of our diplomatic relations that will enable us to address our domestic imperatives as well as meet our shared aspirations at continental and global level.





" South Africa's foreign policy finds its expression from the NDP and is based on our shared values of Ubuntu as well as our national interests."



Nomaindiya Mfeketo Deputy Minister of International Relations and Cooperation

5



Luwellyn Landers Deputy Minister of International Relations and Cooperation





OFFICIAL SIGN-OFF

It is hereby certified that this Annual Performance Plan:

- was developed by the management of the Department of International Relations and Cooperation (DIRCO) under the guidance of the Minister, Ms Maite Nkoana-Mashabane
- was prepared in line with the current Strategic Plan of DIRCO and
- accurately reflects the performance targets which DIRCO will endeavour to achieve, given the resources made available in the budget for 2017/18.

Chief Financial Officer: Deputy Director-General: Mr C Ramashau	Signature:	Adquiashand
Chief Operations Officer: Ambassador M Nkosi Head Official responsible for Planning	Signature:	M/Kon.
Director-General: Mr KE Mahoai Accounting Officer Approved by:	Signature:	\sum
Approved by: Executive Authority: Minister Maite Nkoana-Mashabane	Signature:	Haslabore



PART A: STRATEGIC OVERVIEW

- 1. Situational analysis
- 1.1 Performance delivery environment
- 1.2 Organisational environment
- 2. Revision of legislative and other mandates
- 3. Overview of 2017/18 Budget and Medium Term Expenditure Framework (MTEF) estimates
- 3.1 Expenditure estimates
- 3.2 Relating expenditure trends to strategic outcome-oriented goals
- 3.3 Consolidating global economic, political and social relations
- 3.4 Strengthening the African Agenda and regional integration
- 3.5 Enhancing the department's operational capacity

PART B: 4 PROGRAMME AND SUB-PROGRAMME PLANS

4.

- 4.1 Programme 1: Administration
- 4.1.1 Strategic objectives with annual targets
- 4.1.2 Programme performance indicators and annual targets
- 4.1.3 Quarterly targets for 2017/18
- 4.1.4 Reconciling performance targets with the Budget and MTEF
- 4.2 Programme 2:
- 4.2.1 International Relations
- 4.2.1.1 Strategic objectives with annual targets
- 4.2.1.2 Programme performance indicators and annual targets
- 4.2.1.3 Quarterly targets for 2017/18
- 4.2.2 Regional integration
- 4.2.2.1 Strategic objectives with annual targets for 2017/18
- 4.2.2.2 Programme performance indicator and annual targets
- 4.2.2.3 Quarterly targets for 2017/18
- 4.2.3 Reconciling performance targets with the Budget and MTEF
- 4.3 Programme 3: International Cooperation
- 4.3.1 System of global governance
- 4.3.1.1 Strategic objectives with annual targets
- 4.3.1.2 Programme performance indicators and annual targets for 2017/18
- 4.3.1.3 Quarterly targets for 2017/18
- 4.3.2 Continental Cooperation
- 4.3.2.1 Strategic objectives with annual targets
- 4.3.2.2 Programme performance indicators and annual targets
- 4.3.2.3 Quarterly targets for 2017/18

- 4.3.3 South-South Cooperation
- 4.3.3.1 Strategic objectives and annual targets
- 4.3.3.2 Programme performance indicator and annual targets
- 4.3.3.3 Quarterly targets for 2017/18
- 4.3.4 South-North Cooperation
- 4.3.4.1 Strategic objectives with annual targets
- 4.3.4.2 Programme performance indicators and annual targets
- 4.3.4.3 Quarterly targets for 2017/18
- 4.3.5 Reconciling performance targets with the Budget and MTEF
- 4.4 Programe 4: Public Diplomacy and State Protocol and Consular Services
- 4.4.1 Public Diplomacy
- 4.4.1.1 Strategic objectives with annual targets
- 4.4.1.2 Programme performance indicators and annual targets
- 4.4.1.3 Quarterly targets for 2017/18
- 4.4.2 Protocol and Consular Services
- 4.4.2.1 Strategic objectives with annual targets
- 4.4.2.2 Programme performance indicators and annual targets
- 4.4.2.3 Quarterly targets for 2017/18
- 4.4.3 Reconciling performance targets with the Budget and MTEF

4.5 Programme 5: International Transfers

- 4.5.1 Strategic objective annual targets
- 4.5.2 Programme performance indicators and annual targets
- 4.5.3 Quarterly targets for 2017/18
- 4.5.4 Reconciling performance targets with the Budget and MTEF


PART C: LINKS TO OTHER PLANS

- 1. Links to the long-term and infrastructure and other capital plans
- 2. Public entity reporting to the Minister
- 3. Public-private partnerships (PPP's)

ANNEXURES

Glossary of terminology List of abbreviations of acronyms Notes











"We all want a United Africa, United not only in our concept of what unity connotes, but united in our common desire (o move forward together in dealing with all the problems that can best be solved only on a continental basis." KVKMME (KRRUMAH

ASPIRATION 1 A PROSPEROUS AFRICA BASED ON INCLUSIVE GROWTH AND SUSTAINABLE DEVELOPMENT



ASPIRATION 2 AN INTEGRATED CONTINENT, POLITICALLY UNITED BASED ON THE IDEALS OF PAN AFRICANISM

ASPIRATION 3 AN AFRICA OF GOOD GOVERNANCE, DEMOCRACY, RESPECT FOR HUMAN RIGHTS, JUSTICE AND THE RULE OF LAW



ASPIRATION 4 A PEACEFUL AND SECURE AFRICA



ASPIRATION 6 AN AFRICA WHERE DEVELOPMENT IS PEOPLE-DRIVEN, RELYING PARTICULARLY ON THE POTENTIAL OF WOMEN AND YOUTH



ASPIRATION 7 AFRICA AS A STRONG AND INFLUENTIAL GLOBAL PLAYER AND PARTNER

1. SITUATIONAL ANALYSIS

1.1 Performance environment

South Africa's situational analysis

South Africa's foreign policy outlook is based on our commitment to the values and ideals of Pan-Africanism, solidarity with people of the South and the need to cooperate with the all peace-loving people across the globe in pursuit of shared prosperity and a just, equitable and rules-based international order. Thus, our diplomacy of Ubuntu continues to place cooperation with partners as the thrust of our foreign policy endeavours above all forms of competition. We therefore strive to address our domestic imperatives as enunciated in the National Development Plan (NDP) and national interest while taking into cognisance the needs and aspirations of others.

South Africa's foreign policy is implemented within a highly dynamic and often unpredictable and complex international geopolitical environment. We continue to witness the pernicious growth of global populism and anti-establishment politics, protectionism and proxy wars in different hemispheres. These tectonic changes in the global order reveal the uncertainty of the current global landscape, which is compounded by the sluggish economic growth that continues to undermine national efforts to better the lives of our people.

In this regard, the sharp decline in commodity prices has greatly dissuaded investment and adversely impacted

socio-economic development and improved living conditions in Africa, the global South and to a certain extent, in developed countries. For its part, the African continent will continue with endeavours to diversify economies and build sufficient infrastructure to bolster connectivity and intra-Africa trade. This will ensure that we reverse the recently identified trend whereby the number of countries from the continent are forced to accept onerous conditions of international financial institutions.

Furthermore, this trend has potential to undermine Africa's collective commitment to self-reliance as envisioned in the African Union (AU)'s Agenda 2063. Through this African vision and trajectory, we aspire to bolster continental prosperity with reduced reliance on international cooperation partners and ensure the AU's financial independence.

African countries have further improved conditions for doing business. Among the 51 African countries evaluated in the *Doing Business* report (World Bank, 2016), 23 improved their rankings in 2015.

Another growth factor is due to an increase of tourists to the continent. Tourism is an important and growing service sector in Africa. However, according to the World Tourism Organisation (WTO 2016), the number of international tourist arrivals in Africa declined in 2015 by 3% to 53 million.

12

< < <

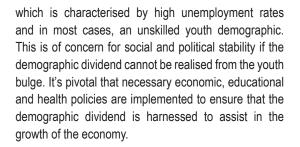


Sluggish growth should, on the other hand, not deter ambitious programmes aimed at building a resilient and inclusive global economy for the betterment of humanity. The International Monetary Fund (IMF) has forecasted global growth downwards to 3,1% in 2016 and expects a slight recovery to 3,4% in 2017. Although this is a slight progression, there is hope that it will usher the global economy into a positive trajectory.

The subdued forecast is also as a result of the abovementioned game changers, which have introduced a great deal of uncertainty, in addition to other confluences in the international arena that have contributed to this bleak economic outlook. It is expected that these factors will negatively affect South Africa's exports to these regions. Furthermore, these developments exert a downward pressure on other global interests.

In terms of population dynamics, the world population continues to grow steadily, and developing countries continue to experience a significant youth bulge,





In light of this dynamic global environment, South Africa's international relations is aligned to and support the southern African regional development agenda. Consequently, the regional integration agenda remains key in developing capabilities, which support regional and continental development. South Africa assumes the Chair of Southern African Development Community (SADC) during 2017 and during this term it, it will work towards the acceleration of the integration agenda and the implementation of SADC-Common Market for Eastern and Southern Africa-East African Community Free Trade Area that was launched in June 2015. This will help to build momentum for the conclusion of the



Continental Free Trade Agreement negotiations in order to enhance intra-Africa trade.

The maintenance of peace and stability remains a key enabler in ensuring that the continent is on a path of positive growth and development. Therefore, the unity and implementation of the aspirations of Agenda 2063 are paramount in ensuring that the continent moves in a singular trajectory, which aims to silence the guns by 2020.

While great strides have been made in the past few years to bring about peace and stability on the continent, sporadic conflicts threaten regional stability. Compounding the conflicts are external power interests, which undermine regional attempts to end the conflicts. The major hot spots where peace and stability are still sought are Libya, South Sudan, Democratic Republic of Congo and Burundi. South Africa's diplomatic efforts are heavily concentrated in these regions as they have the potential to unravel other already volatile sub-regions and peace settlements.



South Africa will work closely with the new leadership of the AU Commission to build on the achievements recorded under the previous chair, Dr Nkosazana Dlamini Zuma, which included the elevation of human rights issues, particularly women's rights. Significant policies have been put in place to work towards the sovereignty of the organisation as well as strengthening its institutions.

The African continent continues to face serious challenges in terms of access to health services for its people, particularly women and children. The continent still has the highest rate of maternal mortality in the world, as sexual and reproductive health and rights are still not guaranteed for women.

Additionally, weak health facilities pose a significant social and economic threat. A case in point was the Ebola outbreak of 2013 to 2015 in West Africa. There is an urgent need to invest in the continent's primary healthcare infrastructure to curb such epidemics in future so as to mitigate the impact they have on people's lives and livelihood.

Globally, the steady rise in extremism and terrorism remains a threat to international peace and security. The growth, strengthening and increased activity of terrorist organisations such as the so-called Islamic State as well as Al Qaeda in the Middle East and regionally, Al Shabaab and Boko Haram, are serious cause for concern. Moreover, the involvement of nonstate actors in the hostilities compounds the conflicts and poses challenges for conflict-resolution efforts. Modern technologies are also being used to great effect for terrorist activities, making them boundaryless. South Africa is convinced that combatting the scourge of terrorism should include addressing social economic deficits that fuel the problem.

The impact of climate change is increasingly affecting not only the South African economy but also the southern and eastern regions of the continent and small island states. The devastation remains conspicuous in the agricultural sector, which is slowly recovering in some parts following the recent drought.

It must, however, be underscored that the limited and/or lack of capacity to respond to such disasters contribute to food insecurity and could manifest in internal political discontent and destabilisation. Consequently, the implementation of legally binding frameworks such as the Paris Agreement on Climate Change becomes paramount for developing countries as they are mainly susceptible to the effects of climate change.

The African Agenda will continue to inform South Africa's cooperation with countries of the North. South Africa remains committed to retaining strong trade relations with both the United Kingdom (UK) individually and the European Union (EU) as a community of nations. Conscious of the refugee challenge faced by the European region, it is important that refugees' human rights are guaranteed and that they are treated in line with international law. Inclusive societies that are free of conflict, hunger and disease, among others, need to be created in order to foster peaceful coexistence in the world.



In terms of United States-Africa relations, the African Growth and Opportunity Act, which expires in 2025, remains an important economic and trade mechanism that seeks to promote mutually beneficial relations with the continent.

Relations with countries of the South remain strong and South Africa's Brazil, Russia, India, China and South Africa (BRICS) membership has yielded benefits for the country and is expected to do so for the rest of the continent. Efforts continue within BRICS on common objectives, including addressing challenges in respective regions and the world at large. BRICS also continues to provide alternative market access as well as strategic political support in pursuit of a just and equitable world.

In the same vein, South Africa continues to support the consolidation of the India-Brazil-South Africa (IBSA) Dialogue Forum. IBSA serves as an intimate platform from which to coordinate matters of common interest and concern, and to promote development through the IBSA Fund for the Alleviation of Poverty and Hunger.





The Indian Ocean region is of vital importance and of growing geostrategic significance. South Africa views the Indian Ocean Rim Association (IORA) as the preeminent regional organisation linking Africa, the Middle East and Asia via the Indian Ocean. IORA is growing in stature and prominence and South Africa will chair the association in its 20th year of existence from October 2017 – 2019.

Multilateralism, and by implication the commitment to a rules-based, just and equitable international order, remains a focal point of South Africa's foreign policy. Consequently, South Africa will continue to engage the multilateral system, particularly the United Nations (UN) through its agencies, funds, programmes and processes, to advance South Africa's foreign policy priorities. These engagements take into account that the multilateral system still does not fully reflect global political and economic realities and is in need of reform. A key priority for South Africa is to regain lost momentum that would accelerate the reform of the UN Security Council, as well as to advance the reform of the broader global governance architecture with a view to improving

its representivity and focus its responsiveness to the needs of, and challenges faced by developing states.

The current unpredictable global environment poses a number of risks to the UN and the global governance system, particularly as it relates to, among others, the dynamics within the Security Council on issues of peace and security (including the situation in the Middle East), promotion and protection of human rights, funding for multilateral processes and honouring commitments to enable national implementation of multilateral decisions such as the 2030 Agenda and its Sustainable Development Goals as well as the Paris Agreement on Climate Change.

Ensuring sustainable development in the current global environment will require concerted engagement in the UN system and other multilateral structures such as the G20, on economic growth and the improvement of social well-being and infrastructure through increased trade and investment as well as the fair and equitable movement of goods and services.

International Relations and Cooperation



Missions abroad

South Africa operates in a dynamic environment that encapsulates varying legislative and monetary regimes that impact on its foreign policy operations. South Africa maintains diplomatic relations with countries and organisations through 124 missions in 107 countries abroad, and through the accreditation of more than 160 countries and organisations resident in South Africa. Our diplomatic and consular missions implement South Africa's foreign policy to enhance its international profile and serve as strategic mechanisms for the achievement of national interest.



SA's largest trading continents

South Africa's economic diplomacy remains pivotal to attracting investment, creating jobs, fighting poverty and inequality as well as growing and transforming the economy.

South Africa is utilising its extensive mission foot print to advance our national priorities with a renewed focus on economic diplomacy. Asia and the Middle-East surpassed Europe as SA's number one trading partner although Europe remains SA's main strategic trading block while it continues to recover from the impact of the global financial crisis.





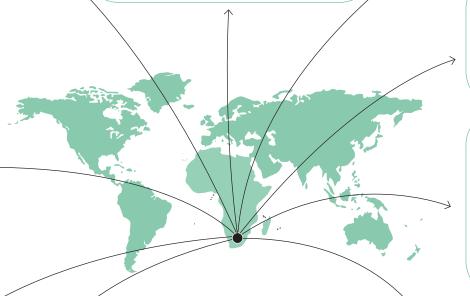
New Development Development Bank (NDB)

The BRICS NDB has been established as an alternative source of funding for development. South Africa is currently in the process of establishing the NDB African Regional Centre following our endorsement as the host by the BRICS leadership. The NDB has already demonstrated capacity to fund infrastructure development in member states in the short time since its operation. The member states are confident that, in line with its founding principles, it will soon be a preferred funding partner for other countries and regions.



COP17 -17th Conference of the Parties (COP17) of the United Nations Framework COP17/CMP7 Convention on Climate Change

On 12 December 2015, the Parties to the UNFCCC adopted the Paris Climate Change Agreement, which came into force on 4 November 2016. The Paris Agreement represents the successful conclusion of the Durban negotiating mandate initiated under South Africa's leadership during its hosting of COP17 in 2011.





The African Union Peace and Security Council (AUPSC) remains the main body on the continent dealing with peace and security and South Africa has been re-elected to serve on the AUPSC for another two-year term.



South Africa is the Co-Chair of the G20 DWG that determines the G20's development work in support of developing countries, including support for the implementation of the sustainable development goals and support for industrialisation in Africa and least developed countries.



United Nations Human **Rights Committee**

Prof. Christof Heyns, former Director of the Centre for Human Rights and Professor of Human Rights Law at the University of Pretoria, was elected on 23 June 2016 to the 18-member United Nations Human Rights Committee.



17th Conference of the Parties (COP17) . of the Convention on International Trade in Endangered Species of Wild Fauna and Flora (CITES)

South Africa successfully hosted COP17 of CITES from 24 September to 4 October 2016, in Johannesburg. Under South Africa's leadership the conference adopted a record number of proposals which contributed significantly to the advancement of the regulation of the international trade in endangers species.



Indian Ocean Rim Association (IORA)

IORA aims to build and expand understanding and mutually beneficial cooperation among member states through a consensus-based, evolutionary and non-intrusive approach. South Africa assumes the Chair of the IORA in 2017



Executive Board of the United Nations Educational. Scientific and Cultural Organisation (UNESCO)

South Africa is currently serving as one of 58 member states on the UNESCO Executive Board for a period of four years and is the Vice-Chairperson of the Executive Board representing the African Region. It is therefore playing a leadership role in promoting South Africa and the continent's interests in this decision-making body on Education, Science, Culture and Communication.



The IAEA is the world's centre for cooperation in the nuclear field and seeks to promote the safe, secure and peaceful use of nuclear technologies.

At the conclusion of the 60th Regular Session of the IAEA General Conference and South Africa's Permanent Representative to the IAEA, Ambassador Tebogo Seokolo was elected as the Chair of the Board of Governors from October 2016 to October 2017.

16



The appointment of Mr António Guterres as the new UN Secretary-General and his pronounced commitment to focus on conflict prevention and sustainable development, presents an opportunity to strengthen the UN System for the benefit of the African Agenda. Cooperation between the UN and the AU, however, needs to be enhanced.

Furthermore, In the wake of numerous terror attacks across the world in 2016, countering international terrorism remains a priority on the agenda of the UN, particularly with regard to the abuse of cyber platforms for propaganda, recruitment and planning of attacks, radicalising of the youth and inciting extremism, which leads to violence and terrorist attacks.


1.2 Organisational environment

South Africa operates in a dynamic environment that encapsulates varying legislative and monetary



regimes that impact on its foreign policy operations. South Africa maintains diplomatic relations with countries and organisations through 125 missions in 107 countries abroad, and through the accreditation of more than 160 countries and organisations resident in South Africa. Our diplomatic and consular missions implement South Africa's foreign policy to enhance its international profile and serve as strategic mechanisms for the achievement of national interest. In addition, training and policy analysis remain of strategic importance for the execution of the Department of International Relations and Cooperation's (DIRCO) mandate.

17



There have been no significant changes to DIRCO's legislative and other mandates.

3. OVERVIEW OF 2017/18 BUDGET AND MEDIUM TERM EXPENDITURE FRAMEWORK (MTEF) ESTIMATES

Programme		Audited outcome			М	Medium-term estimates		
R 'Million	2013/14	2014/15	2015/16	2016/17	2017/18	2018/19	2019/20	
Administration	1 267,2	1 247,9	1 381,5	1 458,7	1 556,6	1 682,8	1 728,3	
International Relations	2 941,2	3 194,9	3 640,4	3 825,1	3 568,9	3 552,1	3 221,4	
International Cooperation	451,7	485,2	523,1	514,3	565,4	584,2	591,2	
Public Diplomacy and Protocol Services	281,6	275,9	333,2	252,1	266,1	288,1	307,6	
International Transfers	973,9	862,7	766,6	788,4	617,8	658,6	657,1	
Total	5 915,5	6 066,5	6 644,8	6 838,7	6 574,9	6 765,7	6 505,5	

~~

Programme		Audited outcome		Adjusted appropriation	Medium-term estimates			
R 'Million	2013/14	2014/15	2015/16	2016/17	2017/18	2018/19	2019/20	
Economic classification								
Current payments	4 732,0	5 029,2	5 614,1	5 764,0	5 654,7	5 788,0	5 518,4	
Compensation of employees	2 470,3	2 754,7	3 083,7	3 071,4	2 914,0	2 964,5	2 874,5	
Salaries and wages	2 222,8	2 481,4	2 786,4	2 750,1	2 561,7	2 568,7	2 474,4	
Social contributions	247,6	273,3	297,4	321,2	352,4	395,7	400,1	
Goods and services	2 261,6	2 227,8	2 474,9	2 640,3	2 685,4	2 765,1	2 582,2	
Administrative fees	7,1	9,3	12,1	11,6	12,4	13,2	13,9	
Advertising	12,0	12,6	4,1	15,7	16,7	16,1	17,0	
Minor assets	4,8	3,4	2,8	5,5	4,9	5,1	5,4	
Audit costs: External	19,5	20,9	23,3	23,5	24,9	26,3	27,8	
Bursaries: Employees	0,9	1,2	1,0	1,1	1,5	1,6	1,7	
Catering: Departmental activities	19,2	30,8	19,9	19,6	22,7	21,8	23,0	
Communication (G&S)	69,9	56,4	61,3	50,9	54,3	57,2	60,4	
Computer services	112,5	169,3	166,4	122,7	141,5	148,5	144,7	
Consultants: Business and advisory services	37,1	130,1	4,0	152,6	159,6	169,5	163,2	
Infrastructure and planning services	0,0	3,8	-	6,4	6,7	6,9	7,3	
Legal services (G&S)	2,8	4,0	4,4	3,6	3,8	2,9	3,1	
Science and technological services	-	-	-	-	-	-	-	
Contractors	82,6	56,5	85,9	90,5	94,5	97,9	103,4	
Agency and support/outsourced services	16,4	4,1	4,5	8,7	9,0	10,4	10,9	
Entertainment	13,2	13,8	12,6	14,7	15,3	15,7	16,6	

Programme		Audited outcome		Adjusted appropriation	Medium-term estimates			
R 'million	2013/14	2014/15	2015/16	2016/17	2017/18	2018/19	2019/20	
Fleet services (including government motor transport)	0,2	0,3	1,6	0,0	0,0	0,0	0,0	
Inventory: Clothing material and accessories	0,0	-	-	-	-	-	-	
Inventory: Farming supplies	0,1	-	-	-	-	-	-	
Inventory: Food and food supplies	0,4	0,0	-	0,4	0,4	0,4	0,4	
Inventory: Fuel, oil and gas	0,1	0,0	-	-	2,9	3,0	3,2	
Inventory: Learner and teacher support material	-	-	-	-	-	-	-	
Inventory: Materials and supplies	1,4	0,8	-	0,9	1,0	1,0	1,2	
Inventory: Medical supplies	0,0	-	-	0,1	0,0	0,0	0,0	
Inventory: Other supplies	0,8	-	-	-	4,6	4,8	5,1	
Consumable supplies	29,9	31,4	35,3	27,6	27,1	28,7	30,3	
Consumables: Stationery, printing and office supplies	22,9	18,6	17,2	20,8	21,9	23,6	24,9	
Operating leases	922,8	893,3	1 016,9	1 169,7	1 123,9	1 164,1	1 076,9	
Rental and hiring	5,3	3,7	4,3	1,3	1,6	1,8	1,9	
Property payments	302,8	225,1	388,5	310,9	310,9	247,8	248,0	
Travel and subsistence	367,8	315,9	335,2	293,2	305,6	331,2	314,4	
Training and development	13,8	6,1	8,1	6,7	14,9	15,8	16,7	
Operating payments	182,6	200,8	205,0	265,6	283,5	330,2	240,3	
Venues and facilities	12,7	15,5	60,5	16,1	19,5	19,5	20,6	
Interest and rent on land	-	46,6	55,4	52,3	55,3	58,5	61,8	
Interest (Incl. interest on unitary payments (PPP))	-	46,6	55,4	52,3	55,3	58,5	61,8	
Transfers and subsidies	980,3	869,0	772,5	795,1	625,5	667,3	666,2	

Programme		Audited outcome		Adjusted appropriation	Me	edium-term estimates	
R 'million	2013/14	2014/15	2015/16	2016/17	2017/18	2018/19	2019/20
Departmental agencies and accounts	481,4	277,6	145,6	8,8	31,5	49,4	57,8
Departmental agencies (non-business entities)	481,4	277,6	145,6	8,8	31,5	49,4	57,8
Foreign governments and international organisations	492,5	585,2	621,0	779,6	586,4	609,2	599,3
Public corporations and private enterprises	0,1	-	-	-	-	-	-
Public corporations	0,1	-	-	-	-	-	-
Other transfers to public corporations	0,1	-	-	-	-	-	-
Households	6,3	6,3	5,9	6,7	7,7	8,7	9,2
Social benefits	6,3	6,3	5,9	6,7	7,7	8,7	9,2
Payments for capital assets	203,3	168,4	240,8	279,5	294,6	310,4	320,9
Buildings and other fixed structures	177,0	131,5	130,2	233,7	250,3	264,7	240,9
Buildings	173,7	131,5	130,2	233,7	250,3	264,7	240,9
Other fixed structures	3,3	-	-	-	-	-	-
Machinery and equipment	26,3	36,9	109,9	45,9	44,3	45,6	80,0
Transport equipment	6,6	21,5	19,4	33,1	26,8	27,1	60,4
Other machinery and equipment	19,7	15,4	90,5	12,7	17,5	18,5	19,6
Land and sub-soil assets	-	0,0	-	-	-	-	-
Software and other intangible assets	-	-	0,7	-	-	-	-
Payments for financial assets	-	-	17,3	-	-	-	-
Total economic classification	5 915,5	6 066,5	6 644,8	6 838,7	6 574,9	6 765,7	6 505,5









3.1 Expenditure estimates

The spending focus over the MTEF period will be on advancing national priorities through economic and political bilateral relations; participating in global governance fora; advancing an equitable, just and representative rules-based multilateral system; a sustainable developed and economically integrated Africa; and the regional integration of the SADC. There will be a concerted focus on economic diplomacy to contribute to South Africa achieving the vision and goals as espoused in the NDP.

3.2 Relating expenditure trends to strategic outcome-oriented goal

In pursuit of the departmental mandate and national imperatives outlined in Chapter 7 of the NDP and the 2014 –2019 Medium Term Strategic Framework's Outcome 11 ("Create a better

South Africa, a better Africa and a better world"), the Department of International Relations and Cooperation's focus over the medium term will be on consolidating global economic, political and social relations, strengthening the African Agenda and regional integration, and enhancing the department's operational capacity, infrastructure projects and property management.

3.3 Consolidating global economic, political and social relations

The department will strengthen and consolidate South-South relations, reflecting the shift in the balance of the global distribution of power and the increasing influence of emerging economies in the multilateral trading system. Over the medium term, the department will continue to utilise its membership and engagements with groupings of the South, such as the Forum on China-Africa Cooperation, G77, the People's Republic of China, BRICS, to advance South Africa's foreign policy objectives. The adoption of the strategy for the BRICS economic partnership is expected to facilitate trade and investment, enhance market access opportunities and facilitate market interlinkages between the countries. The BRICS' New Development Bank, once operationalised, will serve as an instrument for financing infrastructure investment and sustainable development projects in the BRICS and other developing countries and emerging market economies.

These activities are budgeted for in the *International Relations* and *International Cooperation* programmes. Spending is set to increase from R4 billion in 2015/16 to R4,3 billion in 2018/19, the bulk of which will be on the compensation of employees, travel and subsistence, and other contractual obligations in missions abroad.



3.4 Strengthening the African Agenda and regional integration

Over the medium term, the department will be involved in rationalising regional economic communities towards a continental free trade area, revitalising the New Partnership for Africa's Development on infrastructure development and promoting good governance systems through the African Peer Review Mechanism. These and other related activities are budgeted for in the Africa sub-programme of the International Relations programme and the Continental Cooperation sub-programme in the International Cooperation programme. Spending over the medium term is projected to be R3,7 billion, the bulk of which will be on compensation of employees, travel and subsistence and other contractual obligations in missions abroad.





3.5 Enhancing the department's operational capacity

The department operates in a global environment, under conditions that are often significantly different from those defined by the policy context for the Public Service in South Africa. To address these differences, the department has reviewed the legislative framework governing its operations. The Foreign Services Bill is currently before Parliament and is expected to be finalised over the medium term. In addition, the department aims to address disparities in its human resources, finance and administrative systems, and has embarked on a systems-modernisation project to provide more secure information and communications technology infrastructure and an integrated information system. Spending on these activities is set to increase from R1,4 billion in 2015/16 to R1.6 billion in 2018/19, the bulk of which is on computer services, outsourced services, training and development, and professional advisory services in the Administration programme.





< < <

Financial resources are allocated as follows:

	2015/16 actual	2016/17 revised	MTEF			
KEY PRIORITY AREA	expenditure	estimates	2017/18	2018/19	2019/20	
Management and operational support to the department	1890,9	1946,1	1871,0	1925,3	1851,2	
Enhanced African agenda and sustainable development	1433,0	1474,8	1417,9	1459,1	1403,0	
Strengthen political and economic integration of SADC	79,1	81,4	78,3	80,5	77,4	
Strengthen South-South relations	861,7	886,8	852,6	877,4	843,6	
Strengthen relations with strategic formations of the North	1028,3	1058,3	1017,4	1047,0	1006,7	
Participate in the system of global governance	785,1	808,0	776,8	799,4	768,6	
Strengthen political and economic relations	566,8	583,3	560,8	577,1	554,9	
Total	6644,8	6838,7	6574,9	6765,6	6505,5	



PART B

4. PROGRAMME AND SUB-PROGRAMME PLANS

4.1 Programme 1: Administration

Purpose:	Provide strategic leadership, management and support services to the department
Subprogrammes:	Ministry; Departmental Management; Audit Services; Financial Management; Corporate Services; Diplomatic Training, Research and Development (DTRD); Foreign Fixed Assets Management; and Office Accommodation
Description:	Provide the leadership and support functions that enable the department to effectively and efficiently engage in its international activities

4.1.1 Strategic objectives with annual targets

			COF	RPORATE MANAGEM	ENT				
Strategic objectives	Strategic plan	Actual per	formance		Estimated performance		Medium-term targets		
	target	2013/14	2014/15	2015/16	2016/17	2017/18	2018/19	2019/2020	
To implement effective Human Resource (HR) management to ensure that adequate and sufficiently skilled resources are in place and that performance is monitored	Reduced vacancy rate within the minimum national average of 10%	Not reported	'	Vacancy rate at 12,9%	Reduced vacancy rate within the minimum national average of 10%	Mantained vacancy rate within the minimum national average of 10%	Mantained vacancy rate within the minimum national average of 10%	Mantained vacancy rate within the minimum national average of 10%	
	Performance reviews and annual assessments completed at the agreed time			Level 13 completed at the agreed time 78% of level 3-12 performance reviews and annual assessments completed at the agreed time	Performance reviews and annual assessment completed at the agreed time	Performance review and annual assessment completed at the agreed time	Performance review and annual assessment completed at the agreed time	Performance review and annual assessment completed at the agreed time	
To provide an integrated information and communications technology (ICT) system that enables delivery of the department's mandate	Fully integrated, converged and secure ICT system			Financial systems not yet integrated	Integrated departmental financial systems and assessed internal HR and administration systems	Departmental Supply Chain Management (SCM) system integrated	Fully integrated, converged and secure ICT system	Maintenance of integrated ICT system	

28

~~

Strategic objectives	FINANCIAL AND ASSETS MANAGEMENT										
	Strategic plan	Actual		Estimated performance		Medium-term targets					
	target	2013/14	2014/15	2015/16	2016/17	2017/18	2018/19	2019/2020			
Effective management of resources through sound administration and good governance	Unqualified audit	Not reported		Unqualified audit	Unqualified audit	Unqualified audit	Unqualified audit	Unqualified audit			

	DIPLOMATIC TRAINING, RESEARCH AND DEVELOPMENT (DTRD)											
Strategic objectives	Strategic plan	Actual p	erformance		Estimated performance		Medium-term targets					
	target	2013/14	2014/15	2015/16	2016/17	2017/18	2018/19	2019/2020				
Accredited training, research and institutionalised mediation	Three training programmes meet the accreditation standards	Not reported		Three training programmes met the accreditation standards	Three training programmes meet the accreditation standards	Three training programmes meet the accreditation standards	Three training programmes meet the accreditation standards	Three training programmes meet the accreditation standards				
capacity	Maintain ISO certification for Quality Management System (QMS)			ISO Certification for QMS maintained in the 2015/16 financial year	Maintain ISO Certificate for QMS							
	Appraise and advise principals of unfolding foreign policy developments in support of departmental and government objectives through 15 stakeholder engagements and four research papers per annum			Appraise and advise principals of unfolding foreign policy developments in support of departmental and government objectives through 15 stakeholder engagements and four research papers per annum	Appraise and advise principals of unfolding foreign policy developments in support of departmental and government objectives through 15 stakeholder engagements and four research papers per annum	Appraise and advise principals of unfolding foreign policy developments in support of departmental and government objectives through 15 stakeholder engagements and four research papers per annum	Appraise and advise principals of unfolding foreign policy developments in support of departmental and government objectives through 15 stakeholder engagements and four research papers per annum	Appraise and advise principals of unfolding foreign policy developments in support of departmental and government objectives through 15 stakeholder engagements and four research papers per annum				

4.1.2 Programme performance indicators and annual targets

		FINAN	CE AND ASSET MANA	GEMENT			
Performance indicators	Actual performance			Estimated Medium-term target			
	2013/14	2014/15	2015/16	2016/17	2017/18	2018/19	2019/2020
Percentage of approved invoices paid within 30 days	95% compliance with the 30-day payment period	98,25% compliance with 30-day payment period	99,85% compliance with the 30-day payment period	100% compliance with the 30-day payment period	100% compliance with the 30-day payment period	100% compliance with the 30-day payment period	100% compliance with the 30-day payment period
Maintenance of state-owned properties managed and monitored	Not reported	Not reported			Consolidated maintenance plan for all state-owned properties developed and implementation monitored	Consolidated maintenance plan for all state-owned properties developed and implementation monitored	Consolidated maintenance plan for all state-owned properties developed and implementation monitored

	CORPORATE MANAGEMENT										
Performance indicators	Actual performance			Estimated performance	Medium-term targets						
	2013/14	2014/15	2015/16	2016/17	2017/18	2018/19	2019/2020				
Project plan for the integration of departmental systems developed and implemented	Revised indicator			Business analysis of all departmental systems conducted	Project plan developed and phase one implemented	Phase two of project plan implemented	Final phase implemented				

DTRD										
Performance indicators		Actual performance		Estimated performance	Medium-term targets					
	2013/14	2014/15	2015/16	2016/17	2017/18	2018/19	2019/2020			
Number of training programmes implemented	Provided 110 training programmes	Provided 72 training programmes	Provided 128 training programmes	Provide 131 training programmes	Provide 105 training programmes	Provide 105 training programmes	Provide 105 training programmes			
Number of stakeholder engagements in support of foreign policy	35 stakeholder engagements, briefing sessions and workshops	23 stakeholder engagements in support of foreign policy	21 stakeholder engagements in support of foreign policy	15 stakeholder engagements	15 stakeholder engagements	15 stakeholder engagements	15 stakeholder engagements			
	Four research papers produced	Four research and briefing papers produced	Four research and briefing papers produced	Four research/briefing papers	Four research papers	Four research papers	Four research papers			
Number of civilians trained for inclusion in the database	Revised indicator			Establishment of the database	50 trained mediators for inclusion in the civilian database	50 trained mediators for inclusion in the civilian database	50 trained mediators for inclusion in the civilian database			

OFFICE OF THE CHIEF STATE LAW ADVISER										
Performance indicator	Actual performance			Estimated performance	Medium-term targets					
	2013/14 2014/15 2015/16 2016/17 2017/18 2018/19	2019/2020								
Percentage of requests responded to for legal of policy advice related to domestic and international law	100% (557) legal services, advice and assistance provided and 100% (811) legal opinions related to domestic law were rendered	100% (473) legal services, advice and assistance provided and 100% (685) legal services, advice and assistance related to domestic law	Provided 100% (518) legal services, advice and assistance related to international law and 100% (778) legal services, advice and assistance related to domestic law	100% legal services, advice and assistance provided						

OFFICE OF THE CHIEF OPERATIONS OFFICER										
Performance indicators	Actual performance			Estimated performance	Medium-term targets					
	2013/14	2014/15	2015/16	2016/17	2017/18	2018/19	2019/2020			
Number of programmes and projects undertaken to create an enabling environment for effective implementation of policies focussed on gender, youth and people with disabilities	Seven promotional activities to advance gender mainstreaming and youth development	12 programmes and projects delivered	Nine programmes and projects to advance gender mainstreaming, youth development and access for people with disabilities	10 programmes and projects to advance gender mainstreaming, youth development and access for people with disabilities	10 programmes and projects to advance gender mainstreaming, youth development and access for people with disabilities	10 programmes and projects to advance gender mainstreaming, youth development and access for people with disabilities	10 programmes and projects to advance gender mainstreaming, youth development and access for people with disabilities			

4.1.3 Quarterly targets for 2017/18

FINANCIAL AND ASSETS MANAGEMENT										
	Reporting	A		Quarter	ly target					
Performance indicators	period	Annual target 2017	1 st	2 nd	3 rd	4 th				
Percentage of approved invoices paid within 30 days	Quarterly	100% compliance with the 30-day payment period	100% compliance with the 30-day payment period	100% compliance with the 30-day payment period	100% compliance with the 30-day payment period	100% compliance with the 30-day payment period				
Maintenance of state-owned properties managed and monitored	Quarterly	Consolidated maintenance plan for all state-owned properties developed and implementation monitored	Consolidated maintenance plan for all state-owned properties prepared	One progress report tracking Mission maintenance implemented	One progress report tracking Mission maintenance implemented	Consolidated maintenance plan for all state-owned properties prepared One progress report tracking Mission maintenance implemented				

CORPORATE MANAGEMENT									
Performance indicators	Reporting		Quarterly target						
	period	Annual target 2017	1 st	2 nd	3 rd	4 th			
Project plan for the integration of departmental systems developed and implemented	Biannually	Project plan developed and phase one implemented		Approved project plan		Implementation of phase one			

	DTRD									
Performance indicators	Reporting	Approximate 2017		Quarterly target						
Performance indicators	period	Annual target 2017	1 st	2 nd	3 rd	4 th				
Number of training programmes implemented	Quarterly	Provide 85 training programmes	26 training programmes	16 training programmes	22 training programmes	21 training programmes				
		Provide 20 generic skills development training programmes	7 training programmes		8 training programmes	5 training programmes				
Number of stakeholder engagements in support of foreign policy	Quarterly	15 stakeholder engagements	Five stakeholder engagements held	Five stakeholder engagements held	Three stakeholder engagements held	Two stakeholder engagements held				
		Four research papers	One research paper	One research paper	One research paper	One research paper				
Number of civilians trained for inclusion in the database	Biannually	50 trained mediators for inclusion in the civilian database	25 trained mediators added to the trained civilian database	25 trained mediators added to the trained civilian database						

OFFICE OF THE CHIEF STATE LAW ADVISER									
Performance indicators	Reporting	Annual target 2017	Quarterly targets						
	period		1 st	2 nd	3 rd	4 th			
Percentage of requests responded to for legal and policy advice related to domestic and international law	Biannually	100% legal services, advice and assistance provided		100% legal services, advice and assistance provided		100% legal services, advice and assistance provided			

OFFICE OF THE CHIEF OPERATIONS OFFICER									
Performance indicators	Reporting period	Appual torget 2017	Quarterly target						
		Annual target 2017	1 st	2 nd	3 rd	4 th			
Number of programmes and projects undertaken to create an enabling environment for effective implementation of policies focussed on gender, youth and people with disabilities	Quarterly	10 programmes and projects to advance gender mainstreaming, youth development and access for people with disabilities	Two job shadowing and awareness workshops for young learners and youth	Three awareness meetings	Three advocacy activities	Two programmes on implementation of international treaties for women empowerment			

4.1.4 Reconciling performance targets with the Budget and MTEF

The budget has been reprioritised from non-core expenditure items through cost-containment measures to ensure that the strategic objectives continue to be realised. Therefore, there is no negative impact on the department's performance targets.

Sub-programme		Audited outcome		Adjusted appropriation	Average growth rate (%)	Expenditure total average (%)	Med	ium-term estima	tes	Average growth rate (%)	Expenditure total average (%)
R'000	2013/14	2014/15	2015/16	2016/17	2013/14	- 2016/17	2017/18	2018/19	2019/20	2015/16	- 2019/20
Ministry	6,1	5,9	6,2	6,9	3,7%	0.0%	7,3	7,7	8,3	7,7%	0,5%
Departmental Management	14,3	14,5	14,1	16,6	5,0%	1.1%	17,7	18,8	20,2	9,4%	1,1%
Audit Services	17,0	14,7	20,1	19,0	3,9%	1.3%	21,6	24,1	25,7	6,4%	1,4%
Financial Management	122,2	99,2	103,9	146,4	6,2%	8.8%	161,3	173,3	186,2	15,7%	9,9%
Corporate Services	633,3	657,4	755,0	642,5	0,5%	50.2%	686,2	761,1	772,4	0,6%	46,3%
Diplomatic Training, Research and Development	59,4	60,2	65,5	72,7	7,0%	4.8%	82,0	85,3	91,3	8,6%	5,1%
Foreign Fixed Assets Management	154,4	122,3	135,1	235,7	15,1%	12.1%	243,5	256,1	263,5	18,2%	14,5%
Office Accommodation	260,4	273,7	281,6	318,9	7,0%	21.2%	337,1	356,5	360,6	6,4%	21,2%
Total	1 267,2	1 247,9	1 381,5	1 458,7	4,8%	100.0%	1 556,6	1 682,8	1 728,3	5,8%	100,0%

Sub-programme	ļ	Audited outcome		Adjusted appropriation	Average growth rate (%)	Expenditure total average (%)	nge Medium-term estimates			Average growth rate (%)	Expenditure total average (%)
R'000	2013/14	2014/15	2015/16	2016/17	2013/14	- 2016/17	2017/18	2018/19	2019/20	2015/16 ·	2019/20
Current payments	1 089,8	1 099,7	1 133,1	1 193,3	3,1%	84,3%	1 281,4	1 392,9	1 429,1	6,0%	82,4%
Compensation of employees	330,3	369,6	389,3	401,8	6,8%	27,8%	437,2	479,1	516,7	7,3%	28,5%
Salaries and wages	290,3	325,0	341,5	357,9	7,2%	24,6%	389,0	424,9	459,2	7,7%	25,3%
Social contributions	40,0	44,6	47,8	43,9	3,2%	3,3%	48,2	54,2	57,6	4,8%	3,2%
Goods and services	759,5	683,5	688,5	739,3	-0,9%	53,6%	788,9	855,3	850,6	5,4%	50,2%
Administrative fees	1,4	1,6	1,2	3,1	29,5%	0,1%	3,5	3,7	3,9	33,8%	0,2%
Advertising	5,1	1,4	0,8	6,6	8,7%	0,3%	5,5	5,9	6,2	65,8%	0,3%
Minor Assets	0,1	0,2	0,1	0,7	133,2%	0,0%	0,3	0,3	0,3	25,3%	0,0%
Audit costs: External	19,5	20,9	23,3	23,5	6,5%	1,6%	24,9	26,3	27,8	4,5%	1,6%
Bursaries: Employees	0,9	1,2	1,0	1,1	9,2%	0,1%	1,5	1,6	1,7	12,4%	1,0%
Catering: Departmental activities	1,8	2,2	1,6	2,5	11,2%	0,2%	2,6	2,7	2,9	14,9%	0,2%
Communication (G&S)	22,7	14,4	13,2	11,9	-19,4%	1,2%	13,3	13,4	14,2	1,9%	0,9%
Computer services	110,8	168,3	165,5	121,8	3,2%	10,6%	140,6	147,5	143,6	-3,5%	9,2%
Consultants: Business and advisory services	36,4	129,2	4,0	151,9	61,0%	6,0%	159,0	168,8	162,4	152,6%	8,3%
Infrastructure and planning services	-	3,8	-	6,4	0,0%	0,2%	6,7	6,9	7,3	0,0%	0,4%
Contractors	65,9	40,9	70,5	74,9	4,4%	4,7%	77,8	81,1	85,6	5,0%	5,0%
Agency and support/ outsourced services	10,6	3,2	0,8	5,7	-18,7%	0,4%	5,9	6,3	6,6	68,9%	0,3%
Entertainment	0,4	0,3	0,1	0,3	-7,8%	0,0%	0,3	0,3	0,3	31,9%	0,0%

Sub-programme		Audited outcome		Adjusted appropriation	Average growth rate (%)	Expenditure total average (%)	ge Medium-term estimates			Average growth rate (%)	Expenditure total average (%)
R'000	2013/14	2014/15	2015/16	2016/17	2013/14	- 2016/17 2017/18		2018/19 2019/20		2015/16 -	2019/20
Inventory: Food and food supplies	0,1	0,0	-	0,1	13,4%	0,0%	0,1	0,2	0,2	0,0%	0,0%
Consumable supplies	0,0	3,6	3,7	3,4	577,1%	0,2%	3,5	3,8	4,0	1,6%	0,2%
Consumables: Stationery, printing and office supplies	8,0	4,9	3,0	5,5	-12,0%	0,4%	5,8	6,1	6,5	21,5%	0,3%
Operating leases	198,5	82,9	78,8	124,5	-14,4%	9,1%	131,3	149,1	146,7	16,8%	8,1%
Property payments	87,5	17,8	149,8	21,9	-36,9%	5,2%	24,3	25,6	27,0	-34,8%	3,2%
Travel and subsistence	102,0	93,8	97,3	98,2	-1,2%	7,3%	95,3	100,9	106,5	2,3%	6,4%
Training and development	11,9	5,6	7,8	5,3	-23,7%	0,6%	13,4	14,2	15,0	18,0%	0,7%
Operating payments	73,7	86,7	65,4	68,2	-2,5%	5,5%	71,7	89,0	80,1	5,2%	4,8%
Venues and facilities	1,2	0,3	0,4	1,0	-5,0%	0,1%	1,2	1,2	1,3	36,2%	0,1%
Transfers and subsidies	1,1	1,7	1,5	1,4	8,4%	0,1%	1,5	1,6	1,6	2,9%	0,1%
Households	1,0	1,7	1,5	1,4	13,2%	0,1%	1,5	1,6	1,6	2,9%	0,1%
Social benefits	1,0	1,7	1,5	1,4	13,2%	0,1%	1,5	1,6	1,6	2,9%	0,1%
Payments for capital assets	176,3	146,6	229,8	264,0	14,4%	15,2%	273,7	288,3	297,6	6,7%	17,3%
Buildings and other fixed structures	176,1	131,5	130,2	233,7	9,9%	12,5%	250,3	264,7	240,9	16,6%	14,3%
Buildings	173,7	131,5	130,2	233,7	10,4%	12,5%	250,3	264,7	240,9	16,6%	14,3%
Machinery and equipment	0,2	15,0	98,8	30,3	437,5%	2,7%	23,4	23,6	56,7	-13,0%	3,0%
Other machinery and equipment	0,2	0,9	82,3	1,1	79,8%	1,6%	1,2	1,4	1,4	-63,7%	1,1%
Total economic classification	1 267,2	1 247,9	1 381,5	1 458,7	4,8%	100,0%	1 556,6	1 682,8	1 728,3	5,8%	100,0%

4.2 Programme 2: 4.2.1 International Relations

Purpose: Promote relations with foreign countries

Subprogrammes: Africa; Asia and the Middle East; Americas and the Caribbean; and Europe

Description: Bilateral political and economic engagements provide an important basis for the strengthening of political and economic partnerships in the various regions of the world. This is usually pursued through structured bilateral mechanisms such as bi-national commissions (BNCs), joint national committees (JNCs), etc. These remain important vehicles for cooperation and promoting South Africa's national priorities as reflected in policy documents such as the National Development Plan (NDP). Through bilateral relations, the priority needs of Africa and the South are also pursued. Another important aspect of bilateral relations consists of the strengthening of economic relations for the promotion of South Africa's trade, investment and tourism potential and opportunities. Marketing and branding initiatives aim to portray South Africa as a stable democracy, a safe investment destination and a reliable trading partner.

4.2.1.1 Strategic objectives with annual targets

Strategic objective	Strategic plan target		Actual performance		Estimated performance	Ме	edium-term targets	;
		2013/14	2014/15	2015/16	2016/17	2017/18	2018/19	2019/2020
South Africa's political, economic and social relations strengthened and consolidated	South Africa's national priorities advanced in the fields of education, rural development, security and health through 170 structured bilateral mechanisms and 30 high- level engagements Contributed to economic development and growth through 560 trade and investment seminars, 630 engagements with chambers of commerce, 320 meetings with targeted ministries, 430 high-level potential investors and 335 tourism-promotion initiatives	42 structured bilateral mechanisms held High-level visits/ engagements: 61	Structured bilateral mechanisms: 29 High-level engagements: 32	South Africa's national priorities advanced in the fields of education, rural development, security and health through 29 structured bilateral mechanisms and 39 high-level engagements	South Africa's national priorities advanced in the fields of education, rural development, security and health through 34 structured bilateral mechanisms and 46 high-level engagements	South Africa's national priorities advanced in the fields of education, rural development, security and health	South Africa's national priorities advanced in the fields of education, rural development, security and health	South Africa's national priorities advanced in the fields of education, rural development, security and health

>>>

4.2.1.2 Programme performance indicators and annual targets

Performance indicators		Actual performance		Estimated performance		Medium-term targets	
	2013/14	2014/15	2015/16	2016/17	2017/18	2018/19	2019/2020
Number of structured bilateral mechanisms and high-level engagements coordinated to promote national priorities, the African Agenda and the Agenda of the South	42 structured bilateral mechanisms held High-level visits/ engagements: 61	Structured bilateral mechanisms: 29 High-level engagements: 32	Structured bilateral mechanisms: 29 High-level engagements: 39	South Africa's national priorities advanced in the fields of education, rural development, security and health through 34 structured bilateral mechanisms and 46 high-level engagements	26 structured bilateral mechanisms and 40 high- level engagements	26 structured bilateral mechanisms and 40 high-level engagements	26 structured bilateral mechanisms and 40 high-level engagements
Number of economic diplomacy initiatives undertaken to contribute to economic growth	154 trade and investment seminars were held57 engagements with chambers of commerce	111 trade and investment seminars122 engagements with chambers of commerce	111 trade and investment seminars144 engagements with chambers of commerce	112 trade and investment seminars126 engagements with chambers of commerce	112 trade and investment seminars126 engagements with chambers of commerce	112 trade and investment seminars126 engagements with chambers of commerce	112 trade and investment seminars126 engagements with chambers of commerce
	72 bilateral meetings held with targeted government ministries and high-level potential investors/trade partners	52 bilateral meetings held with targeted government ministries 96 high-level potential investors	99 bilateral meetings with targeted government ministries154 meetings with high-level potential investors	64 meetings with targeted government ministries86 meetings with high- level potential investors	70 meetings with targeted government ministries 90 meetings with high- level potential investors	70 meetings with targeted government ministries90 meetings with high-level potential investors	70 meetings with targeted government ministries90 meetings with high- level potential investors
		96 tourism-promotion events	94 tourism-promotion events	67 tourism-promotion events	60 tourism-promotion events	60 tourism-promotion events	60 tourism-promotion events

4.2.1.3 Quarterly targets for 2017/18

	Depending newind	Amount formet 2047		Quarte	rly target	
Performance indicators	Reporting period	Annual target 2017	1 st	2 nd	3 rd	4 th
Number of structured bilateral mechanisms and high-level engagements coordinated to	Quarterly	26 structured bilateral mechanisms	Four structured bilateral mechanisms	Nine structured bilateral mechanisms	10 structured bilateral mechanisms	Three structured bilateral mechanisms
promote national priorities, the African Agenda and the Agenda of the South		40 high-level visits/ engagements	Six high-level engagements	11 high-level engagements	14 high-level engagements	Nine high-level engagements
Number of economic diplomacy initiatives undertaken to contribute to economic growth	Quarterly	112 trade and investment seminars to promote South African products	40 trade and investment seminars	24 trade and investment seminars	28 trade and investment seminars	20 trade and investment seminars
		126 engagements with chambers of commerce and business formations to create market access	30 engagements with chambers of commerce	28 engagements with chambers of commerce	48 engagements with chambers of commerce	20 engagements with chambers of commerce
		70 bilateral meetings held with targeted government ministries to seek cooperation and possible technology transfer	16 meetings with targeted government ministries	20 meetings with targeted government ministries	18 meetings with targeted government ministries	16 meetings with targeted government ministries
		90 high-level potential investors and importers to seek investment into South Africa	18 meetings with high-level potential investors	20 meetings with high-level potential investors	30 meetings with high-level potential investors	22 meetings with high-level potential investors
		60 tourism-promotion events to promote South Africa as a tourist destination	15 tourism-promotion events	15 tourism-promotion events	15 tourism-promotion events	15 tourism- promotion events

4.2. Programme 2:4.2.2 Regional Integration

Description: The integration of the Southern African Development Community (SADC) remains critical for the economic development of the region and for South Africa's global competitiveness. For building greater productive and export capacity and global competiveness across the region, it is necessary to advance a developmental integration agenda in southern Africa, combining trade integration, infrastructure development and sector policy coordination. It is essential to strengthen political cohesion within SADC, through the alignment of interlinking and interconnected regional peace and security objectives, as well as ensuring political stability and economic viability through strengthening governance and institutional capacity within SADC.

4.2.2.1 Strategic objectives with annual targets for 2017/18

Strategic objective	Strategic plan target		Actual performance		Estimated performance			
		2013/14	2014/15	2015/16	2016/17	2017/18	2018/19	2019/2020
SADC's political and economic integration strengthened	80% of outcomes of identified SADC structures and processes reflecting South Africa's national interests	14 structures and processes supported with substance and logistics to promote peace and stability, socio-economic development, good governance and democracy and regional integration	Six structures and processes supported with substance and logistics to promote peace and stability, socio-economic development and good governance and democracy and to promote regional integration	Promoted peace and stability, socio-economic development, good governance and democracy and regional integration within SADC through participation in five SADC structures	80% of outcomes of identified SADC structures and processes reflecting South Africa's national interests	80% of applicable resolutions, decisions/outcomes in SADC mechanisms reflecting South Africa's national and regional interest	80% of applicable resolutions, decisions/ outcomes in SADC mechanisms reflecting South Africa's national and regional interest	80% of applicable resolutions, decisions/outcomes in SADC mechanisms reflecting South Africa's national and regional interest

<<<

4.2.2.2 Programme performance indicators and annual targets

Performance indicators		Actual performance		Estimated performance		Medium-term targets	
	2013/14	2014/15	2015/16	2016/17	2017/18	2018/19	2019/2020
Number of SADC structures and processes supported with substance and logistics to promote peace and stability, socio-economic development, good governance and democracy and regional integration	14 structures and processes supported with substance and logistics to promote peace and stability, socio-economic development, good governance and democracy and regional integration	10 structures and processes supported with substance and logistics to promote peace and stability, socio-economic development, good governance and democracy and regional integration	Promoted peace and stability, socio-economic development, good governance and democracy and regional integration within SADC through participation in 13 SADC structures	12 structures and processes supported to promote peace and stability, socio-economic development, good governance and democracy and regional integration	Seven structures and processes supported	Seven structures and processes supported	Seven structures and processes supported
Number of elections observer missions in which South Africa participates as part of SADC and observers	One election observer mission	100% (seven) Contributed financial and human resources to election observer missions in Malawi, Mozambique, Botswana, Namibia, Mauritius, Zambia and Lesotho	100% (two) Contributed financial and human resources to election observer missions in Tanzania and Seychelles	100%	One	Two	Two

4.2.2.3 Quarterly targets for 2017/18

Performance indicators	Departing period	Annual target 2017		Quarterly	targets	
Performance indicators	Reporting period	Annual target 2017	1 st	2 nd	3 rd	4 th
Number of SADC structures and processes supported with substance and logistics to promote peace and stability, socio-economic development, good governance and democracy	Quarterly	One SADC structure and process engaged in to promote peace and stability	Ministerial Committee of the Organ (MCO) Meeting			
and regional integration		Three SADC structures supported to promote socio-economic development.		SADC Council of Ministers Meeting 37 th Ordinary SADC Summit of Heads of State and Government	SADC-European Union (EU) Political Dialogue	
		Three SADC structures and processes supported to promote regional integration and infrastructure development	Ministerial Task Force Meeting on Regional Economic Integration	Common Market for Eastern and Southern Africa (COMESA)-East African Community (EAC)-SADC Tripartite Free Trade Area Summit, Kigali	Ministerial Task Force Meeting on Regional Economic Integration	
Number of elections observer missions in which South Africa participates as part of SADC and observers	Annually	One election observer mission				One election observer mission

4.2.3 Reconciling performance targets with Budget and MTEF The budget has been reprioritised from non-core expenditure items through cost-containment measures to ensure that the strategic objectives continue to be realised. Therefore, there is no negative impact on the department's performance targets.

Sub-programme	Audited outcome			Adjusted appropriation	Average growth rate (%)	Expenditure total average (%)	Med	Medium-term estimates			Expenditure total average (%)
R'000	2013/14	2014/15	2015/16	2016/17	2013/14 -	2016/17	2017/18	2018/19	2019/20	2015/16 ·	- 2019/20
Africa	871,8	949,3	1 094,4	1 189,8	10,9%	30,2%	1 092,4	1 106,1	1 062,0	-0,7%	31,1%
Asia and Middle East	777,9	825,3	965,2	1 015,5	9,3%	26,3%	926,4	959,8	764,9	-5,6%	26,0%
Americas and Caribbean	492,2	535,8	605,9	634,7	8,8%	16,7%	605,8	553,2	509,6	-4,2%	16,3%
Europe	799,3	884,4	974,9	985,1	7,2%	26,8%	944,3	932,9	884,9	-2,4%	26,5%
Total	2 941,2	3 194,9	3 640,4	3 825,1	9,2%	100,0%	3 568,9	3 552,1	3 221,4	-3,0%	100,0%



Sub-programme	A	udited outcome		Adjusted appropriation	Average growth rate (%)	Expenditure total average (%)	Med	lium-term estima	tes	Average growth rate (%)	Expenditure total average (%)
R'000	2013/14	2014/15	2015/16	2016/17	2013/14	- 2016/17	2017/18	2018/19	2019/20	2015/16	- 2019/20
Current payments	2 921,5	3 171,6	3 627,0	3 807,5	9,2%	99,5%	3 545,7	3 527,5	3 195,5	-3,1%	99,4%
Compensation of employees	1 748,3	1 944,5	2 212,5	2 179,8	7,6%	59,4%	1 967,8	1 969,3	1 794,3	-5,1%	56,9%
Salaries and wages	1 583,6	1 761,5	2 012,8	1 955,5	7,3%	53,8%	1 716,6	1 690,8	1 519,6	-6,8%	50,0%
Social contributions	164,6	183,1	199,7	224,4	10,9%	5,7%	251,3	278,5	274,6	8,3%	6,9%
Goods and services	1 173,3	1 227,0	1 414,6	1 627,7	11,5%	40,0%	1 577,9	1 558,3	1 401,3	-0,2%	42,6%
Administrative fees	5,4	7,3	10,5	8,1	14,7%	0,2%	8,6	9,0	9,6	-2,3%	0,3%
Advertising	2,1	1,3	1,3	1,5	-10,3%	0,0%	2,9	1,6	1,7	7,2%	0,1%
Minor Assets	3,9	2,6	2,4	4,1	1,8%	0,1%	3,9	4,2	4,4	15,9%	0,1%
Catering: Departmental activities	13,9	15,8	15,5	14,5	1,4%	0,4%	17,5	16,2	17,1	2,6%	0,5%
Communication (G&S)	34,1	32,3	37,4	30,0	-4,2%	1,0%	31,5	33,3	35,1	-1,5%	1.0%
Computer services	1,0	1,0	0,9	0,9	-3,5%	0,0%	0,9	1,0	1,0	3,3%	0,0%
Legal services (G&S)	1,5	1,7	1,3	2,3	16,2%	0,0%	2,4	2,9	3,1	24,9%	0,1%
Contractors	14,7	14,2	14,3	14,1	-1,2%	0,4%	15,3	15,3	16,2	3,2%	0,4%
Agency and support/outsourced services	1,3	0,9	3,3	3,0	30,7%	0,1%	3,1	4,1	4,3	6,6%	0,1%
Entertainment	10,7	10,8	9,9	12,0	4,1%	0,3%	12,6	12,5	13,2	7,5%	0,3%
Fleet services (including government motor transport)	0,1	0,1	1,6	-	-100,0%	0,0%	-	-	-	-100,0%	0,0%
Consumable supplies	25,7	24,4	27,3	20,3	-7,6%	0,7%	19,5	20,6	21,7	-5,5%	0,6%
Consumables: Stationery, printing and office supplies	9,7	9,2	10,5	10,2	1,6%	0,3%	10,7	11,3	11,9	3,3%	0,3%
Operating leases	663,8	727,9	852,8	965,2	13,3%	23,6%	890,5	902,8	841,8	-0,3%	25,0%
Property payments	175,3	169,9	192,3	250,3	12,6%	5,8%	246,4	179,3	175,6	-2,2%	5,9%
Travel and subsistence	105,9	102,9	103,2	106,2	0,1%	3,1%	117,0	125,0	107,4	100,0%	3,1%

Sub-programme	A	udited outcome)	Adjusted appropriation	Average growth rate (%)	Expenditure total average (%)	Medium-term estimates			Average growth rate (%)	Expenditure total average (%)
R'000	2013/14	2014/15	2015/16	2016/17	2013/14	2016/17	2017/18	2018/19	2019/20	2015/16 ·	2019/20
Training and development	0,9	0,5	0,3	1,4	15,1%	0,0%	1,5	1,6	1,7	58,2%	0,0%
Operating payments	87,5	92,7	120,9	171,1	25,0%	3,5%	172,1	195,7	112,2	-1,8%	4,3%
Venues and facilities	10,4	10,0	9,1	11,0	1,9%	0,3%	12,9	12,6	13,3	9,8%	0,3%
Transfers and subsidies	4,1	3,6	3,2	4,4	2,8%	0,1%	5,2	5,5	5,8	15,9%	0,1%
Households	4,1	3,6	3,2	4,4	2,8%	0,1%	5,2	5,5	5,8	15,9%	0,1%
Social benefits	4,1	3,6	3,2	4,4	2,8%	0,1%	5,2	5,5	5,8	15,9%	0,1%
Payments for capital assets	15,6	19,7	10,1	13,2	-5,4%	0,4%	18,0	19,0	20,1	18,6%	0,5%
Machinery and equipment	15,6	19,7	10,1	13,2	-5,4%	0,4%	18,0	19,0	20,1	18,6%	0,5%
Other machinery and equipment	11,9	12,3	7,3	9,2	-8,2%	0,3%	13,4	14,2	14,9	19,5%	0,3%
Total economic classification	2 941,2	3 194,9	3 640,4	3 825,1	9,2%	100,0%	3 568,9	3 552,1	3 221,4	-3,0%	100,0%

4.3 Programme 3: International Cooperation

4.3.1 System of global governance

Purpose: Participate in international organisations and institutions in line with South Africa's national values and foreign policy objectives

Subprogrammes: System of Global Governance; Continental Cooperation; South-South Cooperation; and North-South Cooperation

Subprogramme 3.1: System of Global Governance

Description: South Africa is committed to multilateralism and a rules-based international order and to this end participates and plays an active role in all fora of the United Nations (UN) system and its specialised agencies, funds and progammes, promoting the pillars of multilateral activity, namely: global security, sustainable development, human rights and international law. South Africa thus supports an equitable, just and representative UN system and its centrality in multilateralism and is also supportive of ongoing efforts to improve the effectiveness and accountability of the secretariats of these organisations. South Africa regards the UN as the foremost vehicle to advance the global development agenda and address underdevelopment and the eradication of poverty. To this end, South Africa upholds the belief that the resolution of international conflicts should be peaceful and in accordance with the centrality of the UN Charter and the principles of international law. South Africa's foreign policy therefore recognises that in order to achieve a better life for all, development and security are best addressed through adequate attention to all global threats facing humanity. South Africa participates in the global system of governance to enhance international response to the needs of South Africa, Africa and developing countries through negotiations and influencing processes in the global governance system towards a reformed, strengthened and equitable rules-based multilateral system.

4.3.1.1 Strategic objectives with annual targets for 2017/18

Strategic objective	Strategic plan target		Actual performance		Estimated performance	Medium-term targets		
		2013/14	2014/15	2015/16	2016/17	2017/18	2018/19	2019/2020
To enhance international responsiveness to the needs of developing countries and Africa through negotiations and influencing processes in the global governance System towards a reformed, strengthened and equitable rules-based multilateral system	80% of outcomes of identified meetings reflecting South Africa's national interest	 South Africa's positions were advanced during the following inter- sessional meetings of the working groups of the United Nations Human Rights Council (UNHRC): 16th Session of the Working Group on the Universal Periodic Review in Geneva, 22 April to 3 May 2013 Sixth Session of the Convention on Rights of Persons with Disabilities (UNCRPD), which took place in New York from 17 to 19 July 58th Session of the UN Commission on the Status of Women 	 South Africa's positions on the promotion and protection of human rights were advanced during the: 26th Session of the UNHRC in Geneva from 10 to 27 June 2014 27th Session of the UNHRC in Geneva, from 8 to 26 September 2014 High-Level Segment of the 28th Session of the UNHRC in Geneva, from 2 to 27 March 2015 	80% of resolutions, decisions and outcomes reflecting South Africa's national interest negotiated and influenced through reported global governance structures and processes	80% of resolutions, decisions or outcomes reflecting South Africa's national interest			

<<<

4.3.1.2 Programme performance indicators and annual targets for 2017/18

Performance indicators		Actual performance		Estimated performance		Medium-term targets	
	2013/14	2014/15	2015/16	2016/17	2017/18	2018/19	2019/2020
Number of multilateral structures and processes engaged in to strengthen outcomes to meet the needs of South Africa, Africa and developing countries	 South Africa's positions on disarmament, nuclear security and non-proliferation were advanced during the following engagements: Non-Proliferation Treaty (NPT) PrepCom, held in Geneva from 22 April to 2 May 2013 participated in the International Atomic Energy Agency (IAEA) Board of Governors (BoG) Session in Vienna from 9 to 13 September the 57th IAEA General Conference from 16 to 20 September the Missile Technology Control Regime (MTCR) Plenary, held in Rome from 14 to 18 October 2013 the Nuclear Security Summit (NSS) from 24 to 25 March 2014 in The Hague South Africa participated in World Heritage Committee (WHC37), which took place in Phnom Penh, Kingdom of Cambodia, from 16 to 27 June 2013. South Africa contributed to the trans-boundary extension of the uKhahlamba Drakensberg World Heritage Site, the adoption of a decision condemning the actions of Israel as it relates to the management of heritage (particularly Palestinian heritage) in the Old City of Jerusalem, and the amendment of three provisions of the rules of procedure of the WHC. South Africa also once again chaired the budget working group 	Prepared for and participated in the 47 th Session of the UN Commission on Population and Development (UNCPD), New York, held from 7 to 11 April 2014. South Africa contributed to a resolution on the promotion of a rights- based approach to sexual and reproductive health and women's rights and presented two statements on its national positions Prepared for and participated in the 67 th Session of the World Health Assembly, Geneva, from 19 to 24 May 2014 South Africa articulated its national positions through two national statements on health issues regarding the Post- 2015 Development Agenda and contributed to a decision on strengthening the role of health systems Prepared for and participated in the 38 th Session of the WHC from 15 to 25 June 2014 South Africa secured the approval of a buffer zone for the Mapungubwe World Heritage Site and contributed to the negotiations on the budget of the World Heritage Centre and World Heritage Fund	 Prepared for and participated in the following engagements: 48th Session of the UNCPD Third International Conference on Financing for Development (FfD3) United Nations Framework Convention on Climate Change (UNFCCC) COP21/CMP11 54th Session of United Nations Commission for Social Development (CSoCD), 39th Session of the World Heritage Committee (WHC) United Nations Economic and Social Council (ECOSOC) Substantive Session, which included the Annual Ministerial Review (AMR) 29th Session of the UNHRC 30th Session of the UNHRC 30th Session of the UNHRC 31st Session of the UNHRC 17th World Meteorological Organisation Congress 12th Meeting of the Conference of the Parties (COP) to the Basel Convention, seventh meeting of the COP to the Rotterdam Convention the Summit on Post-2015 Development Agenda Third Session of the UN Highlevel Political Forum (HLPF) the 70th Session of the UN Highlevel Political Forum (HLPF) 	Negotiated and influenced the outcomes of 25 multilateral meetings and processes to reflect South Africa's national interests on peace and security, sustainable development (social, economic and environmental), human rights and humanitarian affairs, international crime and international law	Negotiated and influenced the outcomes of 20 multilateral meetings and processes to reflect South Africa's national interests on peace and security, sustainable development (social, economic and environmental), human rights and humanitarian affairs, international crime, international law and the reform of the global governance structures	Negotiated and influenced the outcomes of 20 multilateral meetings and processes to reflect South Africa's national interests on peace and security, sustainable development (social, economic and environmental), human rights and humanitarian affairs, international crime, international law and the reform of the global governance structures	Negotiated and influenced the outcomes of 20 multilateral meetings and processes to reflect South Africa's national interests on peace and security, sustainable development (social, economic and environmental), human rights and humanitarian affairs, international crime, international law and the reform of the global governance structures

Performance indicators		Actual performance		Estimated performance		Medium-term targets	
	2013/14	2014/15	2015/16	2016/17	2017/18	2018/19	2019/2020
Number of multistate meetings and processes, influential in the system of global governance, engaged in to advance South Africa's foreign policy objectives	South Africa and developing members' positions advanced during deliberations on the Commonwealth Heads of Government Meeting (CHOGM) Communiqué adopted at CHOGM Participated in and advanced South Africa's positions during theG20 Sherpas' meetings and at the two Extraordinary Board of Governors meetings South Africa's position advanced during ExCo Meeting	Participated in the G20 Leaders' Summit in Brisbane from 15 to 16 November 2014. Contributed towards the adoption of a communiqué and the Brisbane Action Plan, which sets out the G20's comprehensive growth strategies. In a precedent-setting move, the summit also adopted a stand-alone statement on Ebola Provided foreign policy guidance for South Africa's participation at the World Economic Forum (WEF) Summit in Davos from 28 to 31 January 2015	Participated in CHOGM 2015 in Malta from 25 to 29 November 2015 Participated in the Nuclear Security Summit in Washington, DC during March 2016 Participated in the G20 Summit, Antalya, Turkey, from 15 to 16 November 2015	Negotiated and influenced the outcomes of one multistate meeting and processes to reflect South Africa's national interests on peace and security, sustainable development (social, economic and environmental), human rights and humanitarian affairs, international crime and international law	Negotiated and influenced the outcomes of one multistate meetings to reflect South Africa's national interests on peace and security, sustainable development (social, economic and environmental), human rights and humanitarian affairs, international crime and international law	Negotiated and influenced the outcomes of one multistate meeting to reflect South Africa's national interests on peace and security, sustainable development (social, economic and environmental), human rights and humanitarian affairs, international crime and international law	Negotiated and influenced the outcomes of one multistate meeting to reflect South Africa's national interests on peace and security, sustainable development (social, economic and environmental), human rights and humanitarian affairs, international crime and international law
Number of positions on identified influential multilateral bodies where South Africa is represented	New indicator				60 positions on identified influential multilateral bodies	60 positions on identified influential multilateral bodies	60 positions on identified influential multilateral bodies

4.3.1.3 Quarterly targets for 2017/18

Performance indicators	Deperting period	Annual target 2017		Quarterly ta	rgets		
Performance indicators	Reporting period	Annual target 2017	1 st	2 nd	3 rd	4 th	
Number of multilateral structures and processes engaged in to strengthen outcomes to meet the needs of South Africa, Africa and developing countries	Quarterly	Negotiated and influenced the outcomes of 20 multilateral meetings and processes to reflect South Africa's national interests on peace and security, sustainable	UNCPD, New York, United States of America (USA)	HLPF, New York, USA	Session of the UNHRC, Geneva, Switzerland	Session of the UNHRC, Geneva, Switzerland	
		development (social, economic and environmental), human rights and humanitarian	and environmental), human	United Nations Educational, Scientific and Cultural Organisation (UNESCO) Executive Board, Paris, France	Session of the UNHRC, Geneva, Switzerland	UNESCO Executive Board, Paris, France	CSocD, New York, USA
		international law	United Nations Special Committee on the Situation with regard to the Implementation of the Declaration of the Granting of Independence of Colonial Countries and Peoples (C24)	General Debate of UNGA72, New York, USA	UNESCO General Conference, November, Paris, France	United Nations Special Committee on Peacekeeping Operations (C34)	
			United Nations Peacebuilding Commission (PBC)	UN negotiations on a ban on nuclear weapons, New York, USA	IAEA General Conference, Vienna, Austria		
				Nuclear Suppliers Group (NSG) Plenary	Regular Session of the UNGA72 Committees, New York: <u>1st Committee</u> : Disarmament and Non-Proliferation <u>2^{ndt} Committee</u> : Economic and Finance <u>3^{rdt} Committee</u> : Social, Humanitarian and Cultural <u>4th Committee</u> : Special Political and Decolonisation <u>5th Committee</u> : Administrative and Budgetary <u>6th Committee</u> Legal Affairs		
				Africa Regional Seminar on strengthening of International Humanitarian Law (IHL), Pretoria, South Africa	COP23/CMP13 on climate change		

Performance indicators	Demonstrum married	Americal toward 2017		Quarterly ta	rgets	
Performance indicators	Reporting period	Annual target 2017	1 st	2 nd	3 rd	4 th
					UN Executive Committee (EXCOM) of the High Commissioner for Refugees (UNHCR), Geneva (Switzerland)	
Number of multistate meetings and processes, influential in the system of global governance, engaged in to advance South Africa's foreign policy objectives	Annually	Negotiated and influenced the outcomes of one multistate meeting and processes to reflect South Africa's national interests on peace and security, sustainable development (social, economic and environmental), human rights and humanitarian affairs, international crime and international law		G20 Leaders Summit, Hamburg		
Number of positions on identified influential multilateral bodies where South Africa is represented	Biannually	60 positions on identified influential multilateral bodies maintained		Maintain 60		Maintain 60

4.3.2: Continental Cooperation

Purpose: Participate in international organisations and institutions in line with South Africa's national values and foreign policy objectives

Subprogrammes: System of Global Governance; Continental Cooperation; South-South Cooperation; and North-South Cooperation

Subprogramme 3.2: Continental Cooperation

Description: South Africa's pursuit of peace, security, development and socio-economic development is extricably linked with that of the continent. Consequently, Africa is at the centre of South Africa's foreign policy and South Africa will continue to support regional and continental processes as encapsulated in Agenda 2063 to respond to and resolve political and social crises, strengthen regional integration based on the principles of Pan-Africanism, significantly increase intra-African trade and champion sustainable people-driven development, relying particularly on the potential of women and youth. South Africa will continue to enhance the African Agenda within the context of Agenda 2063 and the African Union's (AU) First 10-year Implementation Plan (FTY-IP). South Africa will continue to play a leading role in conflict prevention, peacekeeping, peace-building and post-conflict reconstruction. The strengthening of the AU and its structures is a strategic priority in deepening the continental integration process. In addition, the role of regional economic communities (RECs) as building blocks in the integration process will be strengthened. South Africa will continue supporting the establishment of a peaceful, integrated and prosperous Africa, driven by its citizens and taking its rightful place in the world by 2063. The African Peer Review Mechanism (APRM) will be utilised to strengthen good governance, democracy and respect for human rights, justice and the rule of law.

4.3.2.1 Strategic objectives with annual targets

Strategic objective	Strategic plan		Actual performance		Estimated performance	1	Medium-term targets	
Strategic objective	target	2013/14	2014/15	2015/16	2016/17	2017/18	2018/19	2019/2020
To consolidate the African Agenda	80% of outcomes of identified meetings reflecting South Africa's national interest 80% of outcomes	South African positions advanced at AU summits, and Peace and Security Council (AUPSC) and related meetings to promote peace and stability, socio-economic development as well as good governance and democracy on the continent	 South Africa's positions on the promotion of peace and stability, socio-economic development as well as good governance and democracy on the continent were advanced during the: 55th Ordinary Session of the African Commission on Human and Peoples' Rights (ACHPR) 23rd Ordinary Session of the Assembly of African Heads of State and Government 24th Ordinary Session of the Assembly of African Heads of State and Government 	South African positions advanced at the reported AU summits, AUPSCs and related meetings to promote peace and stability, socio-economic development as well as good governance and democracy on the continent	South African positions advanced at AU summits, AUPSC and related meetings to promote peace and stability, socio-economic development as well as good governance and democracy on the continent	80% of applicable outcomes of identified meetings reflecting South Africa's national interest 100% of commitments made by South Africa honoured in terms of decisions by the AUPSC on peace and security in Africa and requests for mediation support	80% of applicable outcomes of identified meetings reflecting South Africa's national interest 100% of commitments made by South Africa honoured in terms of decisions by the AUPSC on peace and security in Africa and requests for mediation support	80% of applicable outcomes of identified meetings reflecting South Africa's national interest 100% of commitments made by South Africa honoured in terms of decisions by the AUPSC on peace and security in Africa and requests for mediation support

4.3.2.2 Programme performance indicators and annual targets

Performance		Actual performance		Estimated performance		Medium-term targets	
indicators	2013/14	2014/15	2015/16	2016/17	2017/18	2018/19	2019/2020
Number of AU structures and processes used to promote peace and stability, socio-economic development as well as good governance and democracy on the continent	Four meetings of AU structures 50 th Anniversary of the Organisation of African Unity (OAU/AU)	 Promoted peace and security in Africa during the: AUPSC Summit in Malabo, from 20 to 26 June 2014, through contribution to the discussion on the operationalisation of the African Capacity for Immediate Response to Crises (ACIRC) AUPSC Ministerial Meeting on Libya that was held in New York on 23 September 2014, by supporting the establishment of an International Contact Group for Libya AUPSC Ministerial in Addis Ababa on 29 January 2015, by contributing to the consideration of the peace and security situation in Africa AUPSC Summit Meeting in Addis Ababa 	South Africa's positions on the promotion of peace and stability, socio-economic development as well as good governance and democracy on the continent were advanced during the: • 25 th AU Ordinary Session of Heads of State and Government in Johannesburg on 14 and 15 June 2015, which was preceded by summit-related meetings from 7 to 13 June • 26 th Session of AU Assembly in Addis Ababa during January 2016, where South Africa was re-elected to serve on the AUPSC for a two-year term	Three meetings of AU structures to promote peace and stability, socio- economic development, good governance and democracy	Two meetings of AU structures to promote peace and stability, socio- economic development, good governance and democracy	Two meetings of AU structures to promote peace and stability, socio- economic development, good governance and democracy	Two meetings of AU structures to promote peace and stability, socio- economic development, good governance and democracy

Performance		Actual performance		Estimated performance		Medium-term targets	
indicators	2013/14	2014/15	2015/16	2016/17	2017/18	2018/19	2019/2020
Number of AU structures and processes on peace and security supported to advance peace and security in Africa	Three AU structures and processes on peace and security supported with substance and logistics to advance peace and security in Africa	Participated in the Chiefs of Defence Forces of the ACIRC meeting of volunteering countries in Addis Ababa, held from 16 to 18 July 2014 The meeting deliberated and decided on modalities for effective operationalisation of ACIRC and the establishment of the African Standby Force (ASF) Participated in negotiations during the Substantive Session of the C34 in New York from 24 February to 13 March 2015 Contributed to the adoption of the C34 report, which recommended the need to strengthen safety policies for better protection of peacekeepers, among others	 Promoted peace and security in Africa during the: AUPSC Ministerial and the Heads of State meetings on 13 June 2015 AUPSC for the month of July 2015 PSC 571st Meeting at the Level of Heads of State and Government (Summit) in Addis Ababa during January 2016 AU High-Level Delegation in Bujumbura, Burundi, during February 2016 	Two AU structures and processes on peace and security supported to advance peace and security in Africa	Two AU structures and processes on peace and security supported to advance peace and security in Africa	Two AU structures and processes on peace and security supported to advance peace and security in Africa	Two AU structures and processes on peace and security supported to advance peace and security in Africa

Performance		Actual performance		Estimated performance		Medium-term targets	
indicators	2013/14	2014/15	2015/16	2016/17	2017/18	2018/19	2019/2020
Number of Pan- African Parliament (PAP) sessions supported in compliance with the PAP Host Country Agreement	Two PAP sessions per annum	Provided logistical support for PAP Session held in Midrand from 13 to 14 October 2014, and also supported the new South African parliamentarians appointed to the PAP	Provided logistical support for two PAP sessions held in Midrand during May and October 2015, which included the review of the Host Country Agreement and its obligations through current consultations with the PAP Secretariat and the AU Commission	Provided logistical support for two PAP sessions	Provided logistical support for two PAP sessions	Provided logistical support for two PAP sessions	Provided logistical support for two PAP sessions
Number of African Commission on Human and Peoples' Rights (ACHPR) sessions supported with substance and logistics	New indicator	New indicator		Two ACHPR sessions	Two ACHPR sessions	Two ACHPR sessions	Two ACHPR sessions

Performance indicators		Actual performance		Estimated performance			
mulcators	2013/14	2014/15	2015/16	2016/17	2017/18	2018/19	2019/2020
Number of New Partnership for Africa's Development (NEPAD) summits and processes supported with substance and logistics to enhance socio-economic development on the continent	Substance and logistics support provided in preparation for four structures, processes and meetings of NEPAD to enhance socio- economic development on the continent	Two NEPAD Heads of State and Government Orientation Committee (HSGOC) summits and two NEPAD Steering Committee meetings per annum	 Prepared for and participated in the: 33rd NEPAD HSGOC NEPAD Heads of State and Government Summit in Addis Ababa 	Provide substance support to two NEPAD Heads of State and Government summits	Provide substance support to two NEPAD Heads of State and Government summits	Provide substance support to two NEPAD Heads of State and Government summits	Provide substance support to two NEPAD Heads of State and Government summits
Establish and maintain Database of Trained Civilians	New indicator	I	1	I	Database established and maintained	Database maintained	Database maintained

4.3.2.3 Quarterly targets for 2017/18

Performance indicators	Reporting period	Annual targets	Quarterly targets					
			1 st	2 nd	3 rd	4 th		
Number of AU structures and processes used to promote peace and stability, socio-economic development as well as good governance and democracy on the continent	Biannually	Two meetings of the AU structures		Assembly of the Ordinary Session of the AU		Assembly of the Ordinary Session of the AU, Addis Ababa, Ethiopia		
Number of AU structures and processes on peace and security supported to advance peace and security in Africa	Biannually	Two AU structures and processes		AUPSC Summit		AUPSC Summit		
Number of PAP sessions supported in compliance with PAP Host Country Agreement	Biannually	Two PAP sessions	Supported PAP Session		Supported PAP Session			
Number of ACHPR sessions supported with substance and logistics	Biannually	Two ACHPR sessions	ACHPR Session		ACHPR Session			
Number of NEPAD summits and processes supported with substance and logistics to enhance socio-economic development on the continent	Biannually	Two NEPAD Heads of State and Government summits		NEPAD Summit		NEPAD Summit		
Establish and maintain Database of Trained Civilians	Quarterly	Database established and maintained	Develop criteria for inclusion in database	Profile trained civilians against criteria	Include trained civilians in database	Maintain database		

4.3.3 South-South Cooperation

Purpose: Participate in international organisations and institutions in line with South Africa's national values and foreign policy objectives

Subprogrammes: System of Global Governance; Continental Cooperation; South-South Cooperation; and South-North Cooperation

Subprogramme 3.3: South-South Cooperation

Description: Strong cooperation among countries and groupings of the South and the development of common positions on political, economic, social and human rights issues are essential for an effective response in addressing the historic marginalisation of countries in the South. In addition, to harness emerging collective political and economic influence of countries of the South in pursuit of the Development Agenda.

4.3.3.1 Strategic objectives with annual targets for 2017/18

Strategic	Strategic		Actu	ual performance	Estimated performance		Medium-term targets	
objective	plan target	2013/14	2014/15	2015/16	2016/17	2017/18	2018/19	2019/2020
South-South relations strengthened and consolidated	80% of outcomes of identified summits and high-level meetings reflecting South Africa's national interests Strategies (five) for South Africa's engagements for formation and groupings of the South developed, implemented and monitored	New target		Targeted resolutions and decisions of the reported engagements with the groupings of the South reflected South Africa's positions Various interministerial as well as interdepartmental meetings to facilitate the operationalisation of the New Development Bank (NDB) Africa Regional Centre in South Africa Various interdepartmental engagements towards the completion of the Review of South Africa's Brazil, Russia, India, China and South Africa (BRICS) Strategy and the Strategy for BRICS Economic Partnership	Targeted resolutions and decisions reflecting South Africa's positions National obligations towards the establishment of the New Development Bank (NDB) Africa Regional Centre in South Africa fulfilled Two strategies for South Africa's engagements for identified formations and groupings of the South developed and implemented	80% of applicable outcomes of identified summits and high-level meetings, targeted resolutions and decisions articulating South Africa's positions One strategy for South Africa's engagements for identified formations and groupings of the South developed and implemented	80% of applicable outcomes of identified summits and high-level meetings, targeted resolutions and decisions articulating South Africa's positions	80% of applicable outcomes of identified summits and high- level meetings, targeted resolutions and decisions articulating South Africa's positions

4.3.3.2. Programme performance indicators and annual targets

Performance indicators		Actual performance		Estimated performance		Medium-term targets	
	2013/14	2014/15	2015/16	2016/17	2017/18	2018/19	2019/2020
Number of high-level meetings of organisations of the South engaged in to contribute to and advance common positions of the South, aligned to South Africa's foreign policy positions	Seven Coordinating Bureau (CoB) meetings held to advance common positions and prepare for ministerial meetings South Africa's positions advanced at the 37 th Annual Ministerial Meeting of the G77 and China Participated and advanced South Africa's positions at the second, third and fifth committee preparatory and coordination meetings South African positions and the Agenda of the South were advanced through the Forum on China-Africa Cooperation (FOCAC) engagement	Prepared and participated in the Non-Aligned Movement (NAM) Ministerial Conference in Algiers, held from 26 to 29 May 2014. The South African National Statement that was delivered during the General Debate on 29 May 2014 focussed on a number of issues, including: solidarity to NAM; reform of the United Nations (UN) and achievement of the millennium development goals and the Post-2015 Development Agenda Participated in negotiations on the outcome of the Ministerial Meeting in New York on 26 September 2014. South Africa's proposal was included in the Ministerial Declaration on the special development needs of Africa and development challenges of people living under foreign occupation. South Africa was elected as G77 Chair for 2015 Hosted and participated in the 10 th Senior Officials Meeting of FOCAC in Pretoria, from 9 to 10 December 2014	South Africa convened the Ministerial Meeting of the Group of 77 and China, which was held in New York on 24 September 2015. The handover ceremony of the Chair from South Africa to the Kingdom of Thailand took place at the UN Headquarters in New York during January 2016. South Africa hosted the Johannesburg Summit and the Sixth Ministerial Meeting of the FOCAC from 2 to 5 December 2015 in Tshwane and Johannesburg South Africa co-chaired the summit, which adopted the Johannesburg Declaration and Johannesburg Declaration and Johannesburg Plan of Action (2016 – 2018). The outcomes of the summit included 10 new measures announced by China, supporting Africa's development and integration as well as upgrading of the partnership to a new strategic level Prepared for and participated in the following meetings: • fifth bi-annual meeting of the Indian Ocean Rim Association (IORA) Senior Officials' Meeting (SOM) Committee, held in Mauritius from 28 to 29 May 2015 • 15 th IORA Council of Ministers Meeting, held in Padang on 23 October 2015	Influenced the outcome of 15 meetings and processes of organisations of the South to reflect South Africa's national positions	Influenced the outcome of 12 meetings and processes of organisations of the South to reflect South Africa's national positions	Influenced the outcome of 12 meetings and processes of organisations of the South to reflect South Africa's national positions	Influenced the outcome of 12 meetings and processes of organisations of the South to reflect South Africa's national positions

Performance indicators		Actual performance		Estimated performance		Medium-term targets	
	2013/14	2014/15	2015/16	2016/17	2017/18	2018/19	2019/2020
Number of BRICS structu engaged in to advance th Agenda in line with South relations policy objectives	e Development Africa's international	 Participated in the Sixth BRICS Summit in Fortaleza and Brasilia, held from 15 to 16 July 2014, with the following outcomes: the first intergovernmental agreements were concluded, namely the Agreement on the NDB and the Treaty on the Establishment of a Contingent Reserve Arrangement (CRA) the Headquarters of the NDB would be in Shanghai and its Africa Regional Centre would be established concurrently in South Africa Annual BRICS Foreign Ministers Meeting (UNGA69) in New York on 25 September 2014 BRICS leaders met on the margins of the G20 Summit in Brisbane on 15 November 2014 four BRICS Sherpa and Sous- Sherpa meetings were held 	 prepared for and participated in the India, Brazil and South Africa (IBSA) Focal Point Meeting, held in New York on 25 September 2015 participated in the Third Africa-India Forum Summit, held in New Delhi from 26 to 29 October 2015 prepared for and participated in the 101st African, Caribbean and Pacific Group of States (ACP) Council of Ministers, held in Brussels from 25 to 29 May 2015 participated in the ACP Council of Ministers, held in Brussels from 23 to 25 November 2015 South Africa participated in the following meetings: Seventh BRICS Summit, held in Ufa from 8 to 9 July 2015 BRICS Foreign/International Relations Ministers Meeting, held in New York on 29 September 2015 the infomal meeting of BRICS leaders, held on the margins of the G20 Summit in Antalya, on 15 November 2015 	Four BRICS structures engaged in			

Number of national BRICS structures utilised to implement agreed BRICS outcomes	New indicator	Four African Regional Centre Local Steering Committees (ARC LSC)	Four African Regional Centre Local Steering Committees (ARC LSC)	Four African Regional Centre Local Steering Committees (ARC LSC)
		Four BRICS Inter- Departmental Senior Officials' Technical Team (IDTSOT)	Four BRICS Inter- Departmental Senior Officials' Technical Team (IDTSOT)	Four BRICS Inter- Departmental Senior Officials' Technical Team (IDTSOT)
		Four BRICS Inter- Ministerial Committee (IMC)	Four BRICS Inter- Ministerial Committee (IMC)	Four BRICS Inter- Ministerial Committee (IMC)

4.3.3.3 Quarterly targets for 2017/18

De ferrer indiation	Describer	Ammedia		Qua	arterly target	
Performance indicators	Reporting period	Annual target	1 st	2 nd	3 rd	4 th
Number of high-level meetings of organisations of the South engaged in to contribute to and	Quarterly	Influenced the outcome of 12 meetings and processes of	Africa-South America Summit, Ecuador	G77 Meeting of Foreign Affairs Ministers, September, New York		
advance common positions of the South, aligned to South Africa's		organisations of the South to reflect South	IORA Leaders' Summit		IORA Council of Ministers Meeting	
foreign policy positions		Africa's national positions	IORA Council of Ministers Meeting			
			IBSA Focal Points Meeting	IBSA Focal Points Meeting pre- UNGA Ministerial		
				IBSA Ministerial on UNGA margins		
			105th ACP Council of Ministers		106 th ACP Council of Ministers	Ninth ACP Council of Ministers
					FOCAC Ministerial Meeting to assess implementation of the FOCAC Johannesburg Summit outcomes	
Number of BRICS structures and processes engaged in to advance the Development Agenda in line with South Africa's international relations policy objectives	Quarterly	Four BRICS structures engaged in		Informal meeting of BRICS leaders on the margins of the G20 Summit, Hamburg, Germany	Ninth BRICS Summit, Xiamen, China	
				BRICS Foreign/International Relations Ministers Meeting (UNGA72), New York	BRICS Deputy Foreign/ International Relations Minister Meeting on Middle East and North Africa	
Number of national BRICS structures utilised to implement agreed BRICS outcomes	Quarterly	Four ARC LSC	ARC LSC	ARC LSC	ARC LSC	ARC LSC
		Four BRICS IDTSOT	BRICS IDTSOT	BRICS IDTSOT	BRICS IDTSOT	BRICS IDTSOT
		Four BRICS IMC	BRICS IMC	BRICS IMC	BRICS IMC	BRICS IMC

4.3.4 South-North Cooperation

Purpose: Participate in international organisations and institutions in line with South Africa's national values and foreign policy objectives

Subprogrammes: System of Global Governance; Continental Cooperation; South-South Cooperation; and South-North Cooperation

Subprogramme 3.4: South-North Cooperation

Description: Beneficial political and economic relations should continue to be pursued with countries and formations of the North, as they remain major actors in the international system and substantial sources of development assistance and foreign direct investment

4.3.4.1 Strategic objectives with annual targets

Strategic objective	Strategic plan target		Actual performance	Actual performance		Medium-term targets		
		2013/14	2014/15	2015/16	2016/17	2017/18	2018/19	2019/2020
To leverage relations with the North in advancement of national and continental priorities, as well as in the interest of the South		African Agenda and Agenda of the South promoted with the European Union (EU) through the Fifth SA- EU Senior Officials Peace and Security Dialogue Forum, 12 th SA-EU Ministerial Political Dialogue (MPD), 97 th Session of the African, Caribbean and Pacific Group of States (ACP) Council of Ministers and at the Sixth SA-EU Summit	 African Agenda and the Agenda of the South promoted through: 15 engagements with the EU one engagement with the Tokyo International Conference on African Development (TICAD) United States (US) Africa Leaders' Summit 	Targeted resolutions and decisions of the reported high-level engagements with strategic formations of the North reflecting South Africa's positions	Targeted resolutions and decisions of identified formations of the North reflecting South Africa's positions	80% of applicable outcomes of identified summits and high- level meetings targeted resolutions and decisions articulating South Africa's positions	80% of applicable outcomes of identified summits and high- level meetings targeted resolutions and decisions articulating South Africa's positions	80% of applicable outcomes of identified summits and high- level meetings targeted resolutions and decisions articulating South Africa's positions

<<<

4.3.4.2 Programme performance indicators and annual targets

Performance		Actual performance		Estimated performance		Medium-term targets	
indicators	2013/14	2014/15	2015/16	2016/17	2017/18	2018/19	2019/2020
Number of high-level engagements with strategic formations of the North to contribute to and advance national priorities, the African Agenda and the Agenda of the South positions	African Agenda and Agenda of the South promoted with the EU through the Fifth SA-EU Senior Officials Peace and Security Dialogue Forum, 12 th SA-EU MPD, 97 th Session of the ACP Council of Ministers and at the Sixth SA-EU Summit Participated and advanced the national priorities at the Fifth TICAD (TICAD-V) Summit, World Economic Forum (WEF) Africa, Economic Cooperation and Development (OECD) Ministerial Council Meeting (MCM) and OECD Forum	 African Agenda and the Agenda of the South promoted through: 15 engagements with the EU one engagement with TICAD US Africa Leaders' Summit 	One engagement with the EU The 13 th Ministerial Political Dialogue held on 26 February 2016 Hosted the 14 th Africa- Nordic Foreign Ministers Meeting in Limpopo from 9 to 10 April 2015	Influenced the outcome of four meetings and processes of strategic formations of the North to reflect South Africa's national positions	Influenced the outcome of two meeting and process of strategic formations of the North to reflect South Africa's national positions	Influenced the outcome of two meeting and process of strategic formations of the North to reflect South Africa's national positions	Influenced the outcome of two meeting and process of strategic formations of the North to reflect South Africa's national positions

4.3.4.3 Quarterly targets for 2017/18

Performance indicators	Reporting	Annual target	Quarterly target						
renormance mulcators	period		1 st	2 nd	3 rd	4 th			
Number of high-level engagements with strategic formations of the North to contribute to and advance national priorities, the African Agenda and the Agenda of the South positions	Annually	Influence the outcome of two meetings and process of strategic formations of the North to reflect South Africa's national positions		SA-EU Peace and Security Political Dialogue Forum (PSDF)	Africa-EU Summit				

4.3.5 Reconciling performance targets with the Budget and MTEF The budget has been reprioritised from non-core expenditure items through cost-containment measures to ensure that the strategic objectives continue to be realised. Therefore, there is no negative impact on the department's performance targets

Subprogramme	A	udited outcome	9	Adjusted appropriation	Average growth rate (%)	Expenditure total average (%)	Mediu	um-term estin	nates	Average growth rate (%)	Expenditure total average (%)
R'000	2013/14	2014/15	2015/16	2016/17	2013/14	- 2016/17	2017/18	2018/19	2019/20	2015/16	6 - 2019/20
Global System of Governance	249,4	270,3	293,8	296,1	5,9%	56,2%	298,9	317,9	316,8	1,9%	54,8%
Continental Cooperation	124,2	132,0	141,0	133,3	2,4%	26,9%	176,0	170,1	171,3	5,0%	28,5%
South-South Cooperation	6,9	4,6	4,5	6,4	-2,3%	1,1%	7,2	8,1	8,7	18,2%	1,3%
North-South Dialogue	71,2	78,2	83,8	78,5	3,3%	15,8%	83,3	88,1	94,4	3,0%	15,4%
Total	451,7	485,2	523,1	514,3	4,4%	100,0%	565,4	584,2	591,2	3,1%	100,0%
Current payments	441,1	482,7	522,2	512,1	5,1%	99,2%	563,0	581,1	587,9	3,0%	100,0%
Compensation of employees	277,1	305,9	347,1	343,2	7,4%	64,5%	355,3	346,7	381,2	2,4%	63,8%
Salaries and wages	249,1	277,1	315,2	307,8	7,3%	58,2%	321,2	305,3	336,6	1,7%	57,1%
Social contributions	28,1	28,8	31,9	35,5	8,1%	6,3%	34,1	41,4	44,5	8,7%	6,7%
Goods and services	163,9	176,9	175,1	168,9	1,0%	34,7%	207,7	234,4	206,7	4,2%	35,7%
Administrative fees	0,3	0,3	0,4	0,4	7,9%	0,1%	0,4	0,4	0,5	3,9%	0,1%
Advertising	1,2	0,4	0,1	0,4	-30,2%	0,1%	0,4	0,5	0,5	41,5%	0,1%
Minor Assets	0,3	0,4	0,2	0,5	20,7%	0,1%	0,5	0,6	0,6	37,5%	0,1%
Catering: Departmental activities	1,6	2,6	1,5	1,3	-4,8%	0,4%	1,4	1,5	1,6	0,7%	0,3%
Communication (G&S)	4,8	5,2	6,1	5,5	4,8%	1,1%	5,8	6,5	6,8	2,8%	1,1%

Subprogramme	A	udited outcom	e	Adjusted appropriation	Average growth rate (%)	Expenditure total average (%)	Medium-term estimates		nates	Average growth rate (%)	Expenditure total average (%)
R'000	2013/14	2014/15	2015/16	2016/17	2013/14	- 2016/17	2017/18	2018/19	2019/20	2015/16	5 - 2019/20
Legal services (G&S)	1,2	2,0	3,1	1,3	3,9%	0,4%	1,4	-	-	-100,0%	0,2%
Contractors	1,3	1,2	1,2	1,4	1,1%	0,3%	1,4	1,5	1,6	8,6%	0,3%
Agency and support/outsourced services	4,5	-	0,3	-	-100,0%	0,2%	-	-	-	-100,0%	0,0%
Entertainment	1,6	1,9	1,9	2,1	8,4%	0,4%	2,2	2,6	2,8	9,6%	0,4%
Consumable supplies	1,1	1,2	1,2	1,3	3,8%	0,2%	1,4	1,5	1,6	6,8%	0,3%
Consumables: Stationery, printing and office supplies	1,2	1,1	1,4	1,2	-0,5%	0,2%	1,3	1,8	1,9	7,4%	0,3%
Operating leases	60,6	82,5	85,3	80,0	9,7%	15,6%	102,1	112,1	88,4	0,9%	16,9%
Property payments	9,0	9,4	11,2	8,6	-1,6%	1,9%	9,1	10,0	10,6	-1,5%	1,8%
Travel and subsistence	58,0	47,4	42,2	38,7	-12,6%	9,4%	40,4	50,1	42,1	-0,1%	7,7%
Training and development	0,0	0,0	0,1	0,0	33,9%	0,0%	0,0	0,0	0,0	-48,8%	0,0%
Operating payments	15,8	21,0	18,6	25,8	17,9%	4,1%	39,3	45,0	47,5	26,3%	6,3%
Venues and facilities	0,7	0,2	0,3	0,2	-31,7%	0,1%	0,2	0,2	0,2	-2,0%	0,0%
Transfers and subsidies	1,0	0,6	0,3	0,5	-19,6%	0,1%	0,7	1,2	1,3	49,2%	0,1%
Households	1,0	0,6	0,3	0,5	-19,6%	0,1%	0,7	1,2	1,3	49,2%	0,1%
Social benefits	1,0	0,6	0,3	0,5	-19,6%	0,1%	0,7	1,2	1,3	49,2%	0,1%
Payments for capital assets	9,6	1,8	0,6	1,7	-43,8%	0,7%	1,8	1,9	2,0	36,9%	0,3%
Machinery and equipment	8,7	1,8	0,6	1,7	-41,9%	0,6%	1,8	1,9	2,0	36,9%	0,3%
Other machinery and equipment	6,4	1,8	0,6	1,7	-35,7%	0,5%	1,8	1,9	2,0	36,9%	0,3%
Total economic classification	451,7	485,2	523,1	514,3	4,4%	100,0%	565,4	584,2	591,2	3,1%	100,00%



4.4. Programme 4: Public Diplomacy and State Protocol and Consular Services 4.4.1:Public Diplomacy

Purpose:	Communicate South Africa's role and position in international relations in the domestic and international arenas. Provide protocol, ceremonial and consular services.
Subprogrammes:	Public Diplomacy and State Protocol
Subprogramme:	4.4.1:Public Diplomacy
Strategic objective:	To create a better understanding and awareness of South Africa's international relations policy through targeted Public Diplomacy partnerships and platforms
Description:	Public Diplomacy promotes a positive projection of South Africa's image, communicates foreign policy positions to both domestic and foreign audiences and markets and brands South Africa by utilising public diplomacy platforms, strategies, products and services.

4.4.1.1 Strategic objectives with annual targets

Strategic	Strategic plan target	Actual performance			Estimated performance	Medium-term targets			
objective		2013/14	2014/15	2015/16	2016/17	2017/18	2018/19	2019/2020	
A better understanding and awareness of South Africa's foreign policy through targeted public diplomacy partnerships and platforms	Implement the Public Diplomacy Strategy, which will enhance understanding and awareness of South Africa's foreign policy through targeted public diplomacy partnerships and platforms	Provided professional coverage of 150 departmental activities Captured video, photographic and audio material of all ministerial and other departmental events Responded to 42 media enquiries	 100% of requests for video, photography services and media responded to 12 public participation programme (PPP) events 10 departmental events 	The Public Diplomacy Strategy was implemented utilising various partnerships and platforms such as PPPs, media briefings and opinion pieces	Implement the Public Diplomacy Strategy, outlining plans that enhance understanding and awareness of South Africa's foreign policy, through targeted partnerships and platforms	Implement the Public Diplomacy Strategy, outlining plans that enhance understanding and awareness of South Africa's foreign policy, making use of targeted partnerships and platforms	Implement the Public Diplomacy Strategy, outlining plans that enhance understanding and awareness of South Africa's foreign policy, making use of targeted partnerships and platforms	Implement the Public Diplomacy Strategy, outlining plans that enhance understanding and awareness of South Africa's foreign policy, making use of targeted partnerships and platforms	

>>>

Performance indicators		Actual performan	се	Estimated performance		Medium-term targets	
	2013/14	2014/15	2015/16	2016/17	2017/18	2018/19	2019/2020
Percentage of requests for Public Diplomacy services responded to	100% of requests for video, photography services and media responded to Provided professional coverage of 150 departmental activities Captured video, photographic and audio material of all ministerial and other departmental events Responded to 42 media enquiries	100% of requests for video, photography services, speeches and communication strategies responded to	100% of requests responded to for video and photography services, speeches and communication strategies responded to	100% of requests responded to for photography services, speeches and communication strategies	100% of requests responded to for photography services, speeches and communication strategies	100% of requests responded to for photography services, speeches and communication strategies	100% of requests responded to for photography services, speeches and communication strategies
Number of media briefings and PPPs held	Provided departmental coverage of ministerial and deputy ministerial activities through the following:	24 media briefings, 12 PPPs and 10 departmental events	19 media briefings and 12 PPPs	18 media briefings and 12 PPPs	12 media briefings and 12 PPPs	12 media briefings and 12 PPPs	12 media briefings and 12 PPPs

4.4.1.2 Programme performance indicators and annual targets

Performance indicators		Actual performan	ce	Estimated performance		Medium-term targets	
	2013/14	2014/15	2015/16	2016/17	2017/18	2018/19	2019/2020
Number of media statements and public opinion pieces issued	New indicator		197 media statements and 10 opinion pieces	160 media statements and 10 opinion pieces	120 media statements and 10 opinion pieces	120 media statements and 10 opinion pieces	120 media statements and 10 opinion pieces
Number of publications produced and distributed	20 publications produced and distributed	67 publications produced and distributed		160 media statements and 10 opinion pieces	67 publications produced and distributed	67 publications produced and distributed	67 publications produced and distributed

4.4.1.3 Quarterly targets for 2017/18

Performance indicators	Reporting period	Annual target 2017	Quarterly target			
			1st	2nd	3rd	4 th
Percentage of requests for Public Diplomacy services responded to	Quarterly	100% of requests responded to for photography services	100% of requests responded to for photography services	100% of requests responded to for photography services	100% of requests responded to for photography services	100% of requests responded to for photography services
		100% of speech requests responded to	100% of speech requests responded to	100% of speech requests responded to	100% of speech requests	100% of speech requests responded to
		100% of requests for communication strategies responded to	100% of requests for communication strategies responded to	100% of requests for communication strategies responded to	100% of requests for communication strategies	100% of requests for communication strategies responded to
Number of media briefings and PPPs held	Quarterly	12 media briefings	Four media briefings	Four media briefings	Two media briefings	Two media briefings
		12 PPPs	Three PPPs	Three PPPs	Three PPPs	Three PPPs
Number of media statements and public opinion pieces issued	Quarterly	120 media statements	30 media statements	30 media statements	30 media statements	30 media statements
		10 opinion pieces	Three opinion pieces	Three opinion pieces	Two opinion pieces	Two opinion pieces
Number of publications produced and distributed	Quarterly	Five statutory publications		Two annual reports		 Three statutory publications: Departmental Strategic Plan Departmental Annual Performance Plan (APP)
						ARF Strategic Plan and APP)
		10 internal publications	Three	Three	Тwo	Тwo
		Four stakeholder publications	One	One	One	One
		48 internal electronic publications (<i>NewsFlash</i>)	13	13	11	11

4.4.2: State Protocol and Consular Services

Purpose: Subprogramme 4.4.2	Provide protocol, ceremonial and consular services. : State Protocol and Consular Services
Strategic objective:	To provide professional state protocol and consular services
Description:	State Protocol facilitates incoming and outgoing high-level visits and

Description: State Protocol facilitates incoming and outgoing high-level visits and ceremonial events, coordinates and regulates engagement with the local diplomatic community and provides consular services and consular notarial services. It also provides protocol advice and support to the various spheres of government, facilitates the hosting of international conferences in South Africa and manages the state protocol lounges (SPLs) and state guest houses.

4.4.2.1 Strategic objectives with annual targets

			O CONSULAR SERVIC	ES				
Strategic objectives	Strategic plan target		Actual performance		Estimated performance		Medium-term target	5
		2013/14	2014/15 2015/16		2016/17	2017/18	2018/19	2019/20
Professional state protocol and consular services	100% of requested state protocol and consular services provided as per Service Delivery Charter	 100% of requests for protocol services responded to: nine international conferences 28 555 dignitaries at the three SPLs 107 incoming visits and 95 for outgoing visits 2 972 protocol ceremonial and hospitality services 214 incoming and outgoing international visits for provincial and local governments 	 100% of requests for protocol services responded to: four special events 28 174 dignitaries at the three SPLs in compliance with the SPL Policy 26 incoming and 44 outgoing international visits 148 ceremonial services responded to for state and official events 191 incoming and outgoing international visits for provincial and local governments responded to 	 100% of requests for protocol services responded to: five special events 30 658 dignitaries at the three SPLs in compliance with the SPL Policy 13 incoming and 46 outgoing international visits 242 incoming and outgoing international visits for provincial and local governments responded to 	100% of state protocol and consular services provided as per Service Delivery Charter	100% of state protocol and consular services provided as per Service Delivery Charter	100% of state protocol and consular services provided as per Service Delivery Charter	100% of state protocol and consular services provided as per Service Delivery Charter

 100% of requests were responded to: diplomatic accreditation: 7 543 diplomatic privileges: 2 565 diplomatic security: 310 (6 117) response to requests for the issuance of diplomatic passports and visas (95) response to the appointment of South African and foreign heads of missions (HoMs) 	 accreditation: 7 887 diplomatic privileges: 2 350 diplomatic security 236 (6 015) response to requests for the issuance 	 100% of the following requests were responded to: 9 846 of requests for diplomatic accreditation, privileges and security responded to (6 064) response to requests for the issuance of diplomatic passports and visas (84) response to the appointment of South African and foreign HoMs 	100% of state protocol services provided as per Service Delivery Charter for diplomatic passports	100% of state protocol services provided as per Service Delivery Charter for diplomatic passports	100% of State protocol services provided as per Service Delivery Charter for diplomatic passports	100% of State Protocol Services provided as per Service Delivery Charter for diplomatic passports
---	--	--	---	---	---	--

			PROTOCOL AND CONSULA	R SERVICES			
Performance indicators		Actual performance		Estimated performance		Medium-term target	s
	2013/14	2014/15	2015/16	2016/17	2017/18	2018/19	2019/2020
Percentage of requests for protocol services responded to as per the Service Delivery Charter	 100% of requests for protocol services responded to: nine international conferences 28 555 dignitaries at the three SPLs 107 incoming visits and 95 for outgoing visits 2 972 protocol ceremonial and hospitality services 214 incoming and outgoing international visits for provincial and local governments 	 100% of requests for protocol services responded to: four special events (28 174) dignitaries at the three SPLs in compliance with the SPL Policy 26 incoming and 44 outgoing international visits 148 ceremonial services responded to for state and official events 191 incoming and outgoing international visits for provincial and local governments responded to 	 100% of requests for protocol services responded to: five special events (30 658) dignitaries at the three SPLs in compliance with the SPL Policy 13 incoming and 46 outgoing international visits 242 incoming and outgoing international visits for provincial and local governments responded to 	100% of requests for protocol services responded to as per the Service Delivery Charter	100% of requests for protocol services responded to as per the Service Delivery Charter	100% of requests for protocol services responded to as per the Service Delivery Charter	100% of requests for protocol services responded to as per the Service Delivery Charter

4.4.2.2 Programme performance indicators and annual targets

Performance indicators		Actual performance		Estimated performance		Medium-term targets	
	2013/14	2014/15	2015/16	2016/17	2017/18	2018/19	2019/2020
Percentage of requests for diplomatic services responded to as per the Service Delivery Charter	 100% of the following requests were responded to: diplomatic accreditation: 7 543 diplomatic privileges: 2 565 diplomatic security: 310 (6 117) response to requests for the issuance of diplomatic passports and visas (95) response to the appointment of South African and foreign HoMs 	 100% of requests for diplomatic services responded to as per the Service Delivery Charter: diplomatic accreditation: 7 887 diplomatic privileges: 2 350 diplomatic security: 236 (6 015) response to requests for the issuance of diplomatic passports and visas (103) response to the appointment of South African and foreign HoMs 	 100% of requests for diplomatic services responded to as per the Service Delivery Charter: 9 846 of requests for diplomatic accreditation; privileges and security responded to (6 064) response to requests for the issuance of diplomatic passports and visas (84) response to the appointment of South African and foreign HoMs 	100% of requests for diplomatic services responded to as per the Service Delivery Charter	100% of requests for diplomatic services responded to as per the Service Delivery Charter	100% of requests for diplomatic services responded to as per the Service Delivery Charter	100% of requests for diplomatic services responded to as per th Service Delivery Charte

			CONSULAR	SERVICES						
Performance indicators		Actual performance		Estimated performance	Medium-term targets					
	2013/14	2014/15	2015/16	2016/17	2017/18	2018/19	2019/20			
Percentage of requests for consular assistance responded to as per the Service Delivery Charter	onsular assistance onded to as per the ice Delivery Charterassistance rendered to South African nationalsfor consular assistance responded to torequests for consular assistance responded toc c c 		100% of services for consular assistance responded to within the time frames stipulated in the Service Delivery Charter	100% of services for consular assistance responded to within the time frames stipulated in the Service Delivery Charter	100% of services for consular assistance responded to within the time frames stipulated in the Service Delivery Charter	100% of services for consular assistance responded to within the time frames stipulated in the Service Delivery Charter				
Percentage of documents legalised as per the Service Delivery Charter	100% (36 327) public documents legalised	100% (43 793) documents processed and legalised	100% (43 453) documents processed and legalised	100% of documents legalised in accordance with the Service Delivery Charter	100% of documents legalised in accordance with the Service Delivery Charter	100% of documents legalised in accordance with the Service Delivery Charter	100% of documents legalised in accordance with the Service Delivery Charter			

4.4.2.3 Quarterly targets for 2017/18

		PROTOCC	OL AND CONSULAR SERVICES							
Performance indicators	Reporting period	Annual target 2017	Quarterly target							
			1 st	2 nd	3 rd	4 th				
Percentage of requests for protocol services responded to according to the Service Delivery Charter	Quarterly	100% of requests for coordination of international conferences responded to as per the Service Delivery Charter	100% of requests for coordination of international conferences responded to as per the Service Delivery Charter	100% of requests for coordination of international conferences responded to as per the Service Delivery Charter	100% of requests for coordination of international conferences responded to as per the Service Delivery Charter	100% of requests for coordination of international conferences responded to as per the Service Delivery Charter				
	Quarterly	100% of requests for utilisation of SPLs responded to as per the Service Delivery Charter	100% of requests for utilisation of SPLs responded to as per the Service Delivery Charter	100% of requests for utilisation of SPLs responded to as per the Service Delivery Charter	100% of requests for utilisation of SPLs responded to as per the Service Delivery Charter	100% of requests for utilisation of SPLs responded to as per the Service Delivery Charter				
	Quarterly	100% of requests for incoming and outgoing international visits for principals responded to as per the Service Delivery Charter	100% of requests for incoming and outgoing international visits for principals responded to as per the Service Delivery Charter	100% of requests for incoming and outgoing international visits for principals responded to as per the Service Delivery Charter	100% of requests for incoming and outgoing international visits for principals responded to as per the Service Delivery Charter	100% of requests for incoming and outgoing international visits for principals responded to as per the Service Delivery Charter				
	Quarterly	100% of requests for incoming and outgoing international visits for provincial and local governments responded to as per the Service Delivery Charter	100% of requests for incoming and outgoing international visits for provincial and local governments responded to as per the Service Delivery Charter	100% of requests for incoming and outgoing international visits for provincial and local governments responded to as per the Service Delivery Charter	100% of requests for incoming and outgoing international visits for provincial and local governments responded to as per the Service Delivery Charter	100% of requests for incoming and outgoing international visits for provincial and local governments responded to as per the Service Delivery Charter				

		PROTOC	COL AND CONSULAR SERVIC	ES		
Performance indicators	Reporting period	Annual target 2017	Quarterly target			
			1 st	2 nd	3 rd	4 th
Percentage of requests for diplomatic services responded to according to the Service Delivery Charter	Quarterly	100% of requests for diplomatic immunities and privileges responded to according to the Service Delivery Charter	100% of requests for diplomatic immunities and privileges responded to according to the Service Delivery Charter	100% of requests for diplomatic immunities and privileges responded to according to the Service Delivery Charter	100% of requests for diplomatic immunities and privileges responded to according to the Service Delivery Charter	100% of requests for diplomatic immunities and privileges responded to according to the Service Delivery Charter
	Quarterly 100% of requests for South African diplomatic passports and visas for South African diplomatic and official passports responded to according to the Service Delivery Charter		100% of requests for South African diplomatic passports and visas for South African diplomatic and official passports responded to according to the Service Delivery Charter	100% of requests for South African diplomatic passports and visas for South African diplomatic and official passports responded to according to the Service Delivery Charter	100% of requests for South African diplomatic passports and visas for South African diplomatic and official passports responded to according to the Service Delivery Charter	100% of requests for South African diplomatic passports and visas for South African diplomatic and official passports responded to according to the Service Delivery Charter
	Quarterly	100% of requests for foreign and South African diplomatic and consular HoMs appointments responded to according to the Service Delivery Charter	100% of requests for foreign and South African diplomatic and consular HoMs appointments responded to according to the Service Delivery Charter	100% of requests for foreign and South African diplomatic and consular HoMs appointments responded to according to the Service Delivery Charter	100% of requests for foreign and South African diplomatic and consular HoMs appointments responded to according to the Service Delivery Charter	100% of requests for foreign and South African diplomatic and consular HoMs appointments responded to according to the Service Delivery Charter
Percentage of requests for consular assistance responded to as per the Service Delivery Charter	Quarterly	100% of requests for consular assistance responded to within the time frames stipulated in the Service Delivery Charter	100% of requests for consular assistance responded to within the time frames stipulated in the Service Delivery Charter	100% of requests for consular assistance responded to within the time frames stipulated in the Service Delivery Charter	100% of requests for consular assistance responded to within the time frames stipulated in the Service Delivery Charter	100% of requests for consular assistance responded to within the time frames stipulated in the Service Delivery Charter
Percentage of documents legalised as per the Service Delivery Charter	Quarterly	100% of documents legalised within the time frames stipulated in the Service Delivery Charter	100% of documents legalised within the time frames stipulated in the Service Delivery Charter	100% of documents legalised within the time frames stipulated in the Service Delivery Charter	100% of documents legalised within the time frames stipulated in the Service Delivery Charter	100% of documents legalised within the time frames stipulated in the Service Delivery Charter

4.4.3 Reconciling performance targets with the Budget and MTEF

The budget has been reprioritised from non-core expenditure items through cost-containment measures to ensure that the strategic objectives continue to be realised. Therefore, there is no negative impact on the department's performance targets.

Sub-programme	Au	dited outcome)	Adjusted appropriation	Average growth rate (%)	Expenditure total average (%)	Medi	Medium-term estimates		Average growth rate (%)	Expenditure total average (%)
R'000	2013/14	2014/15	2015/16	2016/17	2013/14	2013/14 - 2016/17		2018/19	2019/20	2015/1	6 - 2019/20
Public Diplomacy	74,0	71,2	65,1	70,6	-1,6%	24,6%	75,3	81,7	87,4	7,7%	26,3%
Protocol Services	207,6	204,7	268,2	181,5	-4,4%	75,4%	190,8	206,3	220,2	-4,8%	73,7%
Total	281,6	275,9	333,2	252,1	-3,6%	100,0%	266,1	288,1	307,6	-2,0%	100,0%

~~~

Sub-programme	Αι	udited outcome		Adjusted appropriation	Average growth rate (%)	Expenditure total average (%)	Me	dium-term estim	ates	Average growth rate (%)	Expenditure total average (%)
R'000	2013/14	2014/15	2015/16	2016/17	2013/14 ·	2016/17	2017/18	2018/19	2019/20	2015/16	- 2019/20
Current payments	279,6	275,1	331,7	251,0	-3,5%	99,5%	264,6	286,5	305,9	-2,0%	99,5%
Compensation of employees	114,7	134,7	134,9	146,5	8,5%	46,4%	153,7	169,4	182,3	7,8%	54.1%
Salaries and wages	99,8	117,9	116,9	129,0	8,9%	40,6%	134,8	147,7	159,0	8,0%	48.0%
Social contributions	14,9	16,8	18,0	17,5	5,6%	5,9%	18,8	21,7	23,4	6,7%	7.1%
Goods and services	164,9	140,4	196,8	104,5	-14,1%	53,1%	110,9	117,1	123,6	-10,9%	45,1%
Advertising	3,6	9,5	1,9	7,2	25,7%	1,9%	7,8	8,2	8,7	46,6%	2,3%
Minor Assets	0,6	0,1	0,1	0,2	-27,4%	0,1%	0,1	0,1	0,1	0,3%	0,0%
Catering: Departmental activities	1,9	10,3	1,3	1,2	-13,5%	1,3%	1,3	1,4	1,4	2,4%	0,5%
Communication (G&S)	8,4	4,5	4,7	3,6	-24,9%	1,8%	3,8	4,0	4,2	-2,53%	1,4%
Computer services	0,1	-	0,0	-	-100,0%	0,0%	-	-	-	-100,0%	0,0%
Entertainment	0,5	0,9	0,7	0,2	-24,0%	0,2%	0,3	0,3	0,3	-19,5%	0,1%
Consumable supplies	3,0	2,3	3,1	2,6	-5,4%	1,0%	2,7	2,8	3,0	-1,1%	1,0%
Consumables: Stationery, printing and office supplies	3,9	3,5	2,3	3,9	0,2%	1,2%	4,2	4,4	4,6	18,9%	1,4%
Rental and hiring	1,8	3,7	4,1	0,9	-21,0%	0,9%	1,1	1,4	1,5	-22,6%	0,6%
Property payments	31,0	28,1	35,3	30,1	-1,0%	10,9%	31,1	33,0	34,8	-0,3%	11,4%
Travel and subsistence	101,9	71,8	92,5	50,0	-21,1%	27,7%	52,8	55,3	58,4	-10,9%	21,4%
Training and development	0,9	-	0,0	-	-100,0%	0,1%	-	-	-	-100,0%	0,0%
Operating payments	5,7	0,4	0,1	0,5	-56,8%	0,6%	0,5	0,5	0,5	67,2%	0,1%
Venues and facilities	0,5	5,2	50,8	3,9	104,8%	5,3%	5,2	5,5	5,8	-41,8%	4,9%
Transfers and subsidies	0,2	0,4	1,0	0,4	21,6%	0,2%	0,4	0,4	0,4	-17,4%	0,2%

Sub-programme	Audited outcome			Adjusted appropriation	Average growth rate (%)	Expenditure total average (%)	Me	dium-term estim	ates	Average growth rate (%)	Expenditure total average (%)
R'000	2013/14	2014/15	2015/16	2016/17	2013/14 -	2016/17	2017/18	2018/19	2019/20	2015/16	- 2019/20
Households	0,2	0,4	1,0	0,4	21,6%	0,2%	0,4	0,4	0,4	-17,4%	0,2%
Social benefits	0,2	0,4	1,0	0,4	21,6%	0,2%	0,4	0,4	0,4	-17,4%	0,2%
Payments for capital assets	1,8	0,4	0,3	0,7	-27,8%	0,3%	1,1	1,1	1,2	35,9%	0,3%
Machinery and equipment	1,8	0,4	0,3	0,7	-27,8%	0,3%	1,1	1,1	1,2	35,9%	0,3%
Other machinery and equipment	1,1	0,4	0,3	0,7	-16,6%	0,2%	1,1	1,1	1,2	35,9%	0,3%
Total economic classification	281,6	275,9	333,2	252,1	-3,6%	100,0%	266,1	288,1	307,6	-1,2%	100,0%

4.5 Programme 5: International Transfers

Purpose: Fund membership fees and transfer to international organisations Sub-programmes: Departmental agencies and membership contribution

4.5.1 Strategic objectives with annual targets

Strategic objective	2017 – 2018 annual targets
To strengthen multilateralism through membership fees and contributions	Payments of South African contributions to international organisations in full and on time

4.5.2 Programme performance indicators and annual targets

Performance indicator		Actual performance		Estimated performance	Medium-term targets (in billions)		
	2013/14	2014/15	2015/16	2016/17	2017/18	2018/19	2019/20
Delivery of payments to international organisations	973,9	862,7	766,6	788,4	617,8	658,6	657,1

4.5.3 Quarterly targets for 2017/18

Performance indicators	Reporting period	Annual target 2017/18
Delivery of payments to international organisations	Annual	As per assessment schedules

4.5.4 Reconciling performance targets with the Budget and MTEF

Sub-programme	Audited outcome		Adjusted appropriation	Average growth rate (%)	Expenditure total average (%)	Medi	Medium-term estimates		Average growth rate (%)	Expenditure total average (%)	
R'000	2013/14	2014/15	2015/16	2016/17	2013/14 - 2016/17		2017/18	2018/19	2019/20	2015/1	6 - 2019/20
Departmental agencies	481,4	277,6	145,6	8,8	-73,6%	26.9%	31,5	49,4	57,8	-20,6%	8.4%
Membership contribution	492,5	585,2	621,0	779,6	16,5%	73.1%	586,4	609,2	599,3	-0,9%	91.6%
Total	973,9	862,7	766,6	788,4	-6,8%	100.0%	617,8	658,6	657,1	-3,8%	100.0%

Sub-programme	A	udited outcome		Adjusted appropriatio	arowth	Expendit total aver (%)		Medium-term es	timates	Average growth rate (%)	Expenditure total average (%)
R'000	2013/14	2014/15	2015/16	2016/17	2013/14 - 2	2016/17	2017/18	2018/19	2019/20	2015/16 -	2019/20
Transfers and subsidies	937.8	862.7	766.6	788.4	-6.8%	100.0%	617.8	658.6	657.1	-3.8%	100.0%
Departmental agencies (non- business entities)	481.4	277.6	145.6	8.8	-73.6%	26.9%	31.5	49.4	57.8	-20.6%	8.4%
Foreign governments and international organisations	492.5	585.2	621.0	779.6	16.5%	73.1%	586.4	609.2	599.3	-0.9%	91.6%
Total economic classification	973,9	862,7	766,6	788,4	-6,8%	100.0%	617,8	658,6	657,1	-3,8%	100.0%






- 1

PART C

LINKS TO OTHER PLANS



1. LINKS TO THE LONG-TERM AND INFRASTRUCTURE AND OTHER CAPITAL PLANS

Introduction

The geographically decentralised and complex nature of the Department of International Relations and Cooperation (DIRCO) places high demands on the department for the provision of accommodation, facilities, goods and services that allow optimal efficiency and effectiveness in the execution of its mandate.

DIRCO operates both in South Africa and in various countries abroad. Currently, South Africa is represented in 107 countries globally and conducts business from 125 diplomatic and consular missions.

Within the Property and Facilities Management Portfolio, the focus is on two distinct areas, namely the management of the local property portfolio (referring to properties within South Africa) and the management of the international property portfolio (referring to properties outside South Africa). For missions abroad, three types of accommodation are provided, namely:

- Chanceries or office accommodation: This is free-standing or shared accommodation from which missions conduct its business and is mostly found in office blocks though, in some cases, houses or villas have been adapted to serve as chanceries
- Official residences for heads of mission (HoMs): These residences (in the form of free-standing houses or apartments) are used by HoMs for official entertainment and representational functions as well as serve as their family residences while posted abroad

 Staff accommodation for all transferred staff: Referring to houses or apartments secured as residential accommodation for DIRCO and partner department staff according to mission-specific space and cost norms.

The current international property portfolio consists of approximately 127 state-owned properties and in excess of 1 000 rented properties. In support of cost-containment measures and in order to reduce the operational cost associated with the rental of properties abroad as well as to provide in missions' need for suitable and secure longterm accommodation, DIRCO is developing a property acquisition strategy for the accelerated acquisition of state-owned accommodation via alternative funding mechanisms such as finance lease arrangements. In accordance with this strategy, property acquisitions and developments will, during the Medium Term Strategic Framework period, focus on the development of state-owned vacant land according to developmental standards and norms as well as the acquisition of properties in areas of strategic and economic importance, such as multilateral areas and BRICS trading partners. Property renovations and repair and maintenance activities have been planned to be executed in accordance with the comprehensive property conditions assessment of all state-owned properties performed in 2016/17. Day-to-day property maintenance continues to be executed by missions and monitored by Head Office with specific key performance areas at both levels.

Project name	Programme	Country	Project description	Outputs	Estimated project	Expenditure to	Project dur	ration
				cost		date if any	Start	Finish
New and replacement assets								
Luanda: Development of Chancery and Official Residence	Capital	Angola	New construction on state- owned land	New ChanceryNew Official Residence	R131 million	R0	2015/16	2019/20
Juba: Development of Chancery, Official Residence and staff housing	Capital	South Sudan	New construction on state- owned land	New ChanceryNew Official ResidenceNew staff housing	R100 million	R0	2016/17	2020/21
New Delhi: Development of Chancery and Official Residence	Capital	India	New construction on state- owned land	New ChanceryNew Official Residence	R84 million	R0	2016/17	2020/21
New York: Property acquisition	Capital	United States of America (USA)	Acquisition of land, design and development of facilities, long-term maintenance and management	 New Chancery for Permanent Mission to the United Nations New Consulate New staff housing 	R1,2 billion	R0	2016/17	2019/20
Geneva: Property acquisition	Capital	Switzerland	Acquisition of land/building, design and development/ redevelopment, long- term maintenance and management	New Chancery	R500 million	R0	2017/18	2020/21
Berne: Property acquisition	Capital	Switzerland	Acquisition of land/building, design and development/ redevelopment, long- term maintenance and management	New Chancery	R350 million	R0	2017/18	2020/21
Beijing and Shanghai: Property acquisition	Capital	China	Acquisition of land/buildings, design and development/ redevelopment, long- term maintenance and management	New ChanceriesNew Official ResidencesNew staff housing	R550 million	R0	2018/19	2021/22
Riyadh: Development of Chancery, Official Residence and staff housing	Capital	Saudi Arabia	New construction on state- owned land	New ChanceryNew Official Residence	Project not yet costed		R0	2019/20
Bamako: Development of Chancery, Official Residence and staff housing	Capital	Mali	New construction on state- owned land	New ChanceryNew Official ResidencesNew staff housing	Project not yet costed		R0	2019/20

Dakar: Development of Chancery	Capital	Senegal	New construction on state- owned land	New Chancery	Project not yet costed	R0	2019/20
Total new and replacement ass	sets						
10 projects are planned to be une	dertaken in the ne	ext five years					
Maintenance and repairs							
All state-owned properties are maplots of vacant land and one part		y from operational fund	Is allocated to individual missions	s. At present, the Government o	wns 25 chanceries, one Consulate, 35 official	residences, 66 s	taff houses, 14
Total maintenance and repairs							
142 properties will be maintained	l						
Upgrades and additions							
The Hague: Renovation of the Chancery and Official Residence	Capital	The Netherlands	Renovation of state-owned property	ChanceryOfficial Residence	R132 million	R2 267 000.00	2015/16
Small- and medium-size renovation projects at various state-owned properties	Capital	Europe: Denmark, United Kingdom, France, Austria, Portugal <u>Africa</u> : Ethiopia, Namibia, Democratic Republic of Congo, Swaziland <u>Latin America</u> : Argentina, Brazil	Renovation of state- owned properties	ChanceriesOfficial ResidencesStaff housing	R75.2 million	0	2016/17
Small- and medium-size renovation projects at various state-owned properties	Capital	Europe: Italy <u>Africa</u> : Lesotho, Mozambique, Malawi <u>Americas</u> : United States of America	Renovation of state-owned properties	ChanceriesOfficial residencesStaff housing	R112.8 million	0	2019/20
Total upgrades and additions:							
State-owned properties at 17 mis	sions will be rend	ovated					
Rehabilitation, renovations and	d refurbishments	3					
Please note that the projects liste	ed under "Upgrade	es and additions" abov	e include all renovations, refurbis	hments, upgrades and addition	IS		

Note: The above infrastructure plan has been based on the following capital baselines received from the National Treasury: 2016/17: R225 701 000.00 2017/18: R225 701 000.00 2018/19: R225 701 000.00

2. PUBLIC ENTITY REPORTING TO THE MINISTER

Name of Public Entity	Purpose	Outputs	Current Budget (R thousand)	Date of next evaluation
African Renaissance and International	African Renaissance and	Disbursement of development aid to enhance	R2 857.9	Not applicable as the
Cooperation Fund	International Cooperation Fund: To	cooperation between the Republic and other		Fund will be replaced
	enhance cooperation between the	countries to:		by the South African
	Republic and other countries, in			Development Partnership
	particular African countries through	Promote democracy and good governance		Agency (SADPA)
	the promotion of democracy, good			
	governance, the prevention and	Contribute to prevention and resolution of conflict		
	resolution of conflict, socio-economic			
	development and integration,	Support socio-economic development and integration		
	humanitarian assistance and human			
	resource development	Provide humanitarian assistance		

3. PUBLIC-PRIVATE PARTNERSHIPS (PPP'S)

Name of PPP	Purpose	Outputs	Current value of agreement (R thousand)	Date when agreement expires
Head Office accommodation for the Department of International Relations and Cooperation	Financing, design, construction, operation and maintenance of a Head Office and guest house facilities Financing, design, renovation and	New Head Office and Guest House constructed Head Office and Guest House maintained and operated by on-site facilities management company Furniture, fittings and equipment installed, maintained	2013/14 unitary fee: R196,257,000 million per annum (incl VAT)	September 2034
	structural maintenance of state- owned guest house facility	and replaced at agreed intervals State-owned guest house renovated and structurally maintained		

89



ANNEXURES

African Agenda

South Africa's future is inextricably linked to that of Africa. The continent is therefore the cornerstone of South Africa's foreign policy. The concept and term African Agenda has been developed to describe the principal motive underpinning South Africa's foreign policy for the last more than 20 years. This African Agenda rests on five key pillars: contribute to regional and continental peace, security, stability and sustainable development through the African Union; advance Africa's socioeconomic development through the New Partnership for Africa's Development; strengthen effective governance through mechanisms such as the African Peer Review Mechanism; seek cooperation through international partnerships in support of Africa's development; and develop regional economic communities as the building blocks for continental economic development and integration.

AUPCRD Committee on Sudan

The African Union Post-Conflict Reconstruction and Development Ministerial Committee for Sudan was established in July 2003 to facilitate post-conflict reconstruction and development efforts in Sudan.

Bilateral relations

Bilateral relations are mainly conducted through formally accredited missions that spearhead on a daily basis the promotion of the national interests of the sending country. These relations cover a wide spectrum such as political, economic, science and technology, defence, consular and development cooperation, among others. South Africa conducts its diplomatic relations through 124 missions in 107 countries under the control of the Department of International Relations and Cooperation (DIRCO).

Strengthen relations

This terminology generally refers to diplomatic actions aimed at expanding and deepening the political, trade, social, financial, economic and security relationship and interactions between South Africa and another state. These actions can take many forms but usually pertain to state visits, official visits, working visits, structured bilateral mechanisms and the daily activities of diplomatic missions.

State Visit

A State Visit is the highest level of diplomatic contact between two countries and involves a formal visit by one Head of State on another Head of State at the invitation of the receiving Head of State. These are marked by ceremonial honours and protocol such as a 21-gun salute, a guard of honour, a state banquet hosted by the receiving Head of State and visits to historic landmarks. State visits are usually scheduled well in advance. A Head of State is usually accompanied by senior ministers and in the case of South Africa, also the Minister of International Relations and Cooperation. Nowadays, it is also the practice for a trade delegation to accompany a State Visit to strengthen economic relations and to network. State visits are usually also characterised by the signing of a number of key agreements and the issuance of a joint communiqué/declaration.

Official Visit

Official visits take place more frequently than state visits and can involve heads of state/government, deputy heads of state/government, ministers or deputy ministers, usually at the invitation of their counterparts. These visits usually accompany scaled-down ceremonial and protocol honours, depending on the rank of the person concerned and the purpose of the visit. Such visits could also be termed working visits in certain cases. Working visits can take place without formal invitation and can be undertaken at the initiative of a foreign Head of State/ Government, Cabinet member or member of a Royal Family. The visit does not involve ceremonial honours.

High-Level Meeting

The term *High-Level Meeting* is often employed to denote meetings of ministers and above. The content of these meetings could be the same for state and official visits.

Senior Officials' Meeting

The most common meetings are between senior officials, i.e. below Cabinet level. Meetings of this nature often convene to prepare for high-level meetings, exchange information and ideas, discuss technical issues, negotiate and draft agreements and communiqués/declarations, assess the implementation

of previous agreements and/or decisions, as well as to clarify positions and develop common positions on issues of mutual interest.

Structured bilateral mechanism

Structured bilateral mechanism is a terminology reflecting the numerous regularised and formalised meetings that South Africa has with other countries. These meetings usually take place in an agreed format and time frame pursuant to bilateral communiqués, agreements and/or other high-level decisions. They usually comprise subcommittees or technical committees dealing with issues such as global governance, Africa, strengthening trade and investment relations, tourism promotion, science and technology cooperation, etc. Ministers and senior officials of departments concerned usually co-chair these sub-committees. Structured bilateral mechanisms are co-chaired from the President downwards to the level of senior officials. These meetings usually meet under various designations such as bi-national commissions, joint commissions, partnership fora, policy dialogue fora, policy fora, etc. The meetings usually alternate between the countries concerned and can take place every six months, annually and in certain cases every two years, depending on the importance of the issues on the agenda and the availability of the relevant ministers and senior officials. The structured bilateral mechanism is one of the most important and valuable foreign policy instruments for DIRCO to coordinate South African positions and activities towards a particular country and to advance South Africa's key priorities.

Early Warning

A concept utilised in conflict prevention referring to diplomatic analysis and reporting by states and regional bodies with the aim of preventing the outbreak of large-scale conflict through appropriate preventative diplomacy.

Multilateralism

A global system of interaction between states, which is particularly important to small and medium-sized states as it gives all participating states an equal voice and stake in programmes, projects and actions to address issues that affect their interests, those of their region and issues of global concern. This multilateral rulesbased system is the main counterbalance to unilateral and collective actions undertaken by big and powerful states that exclude small and medium states.

Multilateral rules-based system

This system comprises all the United Nations (UN) bodies, agencies, funds, programmes and related organisations in association with the UN as well as conventions and agreements that provide for inclusive and equal participation by all states.

Bretton Woods Institutions

The International Monetary Fund and International Bank of Reconstruction and Development were created by the Bretton Woods Agreement at the UN Monetary and Financial Conference in 1944 to manage global economic and financial relations.

Promotion of the multilateral system

Promoting the use and strengthening of the multilateral system of collective decision-making between states and countering the damaging effects of unilateral and collective actions undertaken by big and powerful states that exclude small and medium states such as South Africa.

Disarmament and non-proliferation

A system of multilateral agreements, conventions and controls in which all states can equally participate and which is aimed at ridding the world of weapons of mass destruction and limiting the spread and controlling the use of conventional weapons, including small-arms and light weapons.

Major international conferences

South Africa places great emphasis on multilateralism and the reform of global governance. To contribute to a better world and the reform of global governance, South Africa has hosted some major international conferences, the outcomes of which contribute to the advancement of humanity. DIRCO has a special responsibility to follow up on the outcomes and decisions of all major international conferences hosted since 1990.

LIST OF ABBREVIATIONS AND ACRONYMS

Α

ACIRC ACHPR ACP APRM	African Capacity for Immediate Response to Crises African Commission on Human and Peoples' Rights African, Caribbean and Pacific Group of States African Peer Review Mechanism	ECOSOC EMC EPA EU
ARC ARF ASEAN ASF AU	African Regional Centre African Renaissance and International Cooperation Fund Association of Southeast Asian Nations African Standby Force African Union	F FAO FOCAC FTA
AUPSC	AU Peace and Security Council	G G8 G20
BNC BRICS	Bi-National Commission Brazil, Russia, India, China and South Africa	G77
C CHOGM COMESA COP CRA	Commonwealth Heads of Government Meeting Common Market for Eastern and Southern Africa Conference of the Parties Contingent Reserve Arrangement	H HoMs HLPF HRC HSGOC
CRPD D DDG DG DIRCO DTRD E	Convention on the Rights of Persons with Disabilities Deputy Director-General Director-General Department of International Relations and Cooperation Diplomatic Training, Research and Development	IAEA IDTSOT IBSA IMF IOM IORA ISPDC
EAC	East Africa Community	J JCC JNC

ECOSOCC EMC EPA EU	Economic, Social and Cultural Council Executive Management Committee Economic Partnership Agreement European Union
F FAO FOCAC FTA	Food and Agriculture Organisation Forum for China-Africa Cooperation Free Trade Area
G G8 G20 G77	Group of Eight Group of Twenty Group of 77 (plus China)
H HoMs	Heads of Mission

	Heads of Mission
	High-level Political Forum
	Human Rights Council
2	Heads of State and Government Orientation Committee

AInternational Atomic Energy AgencySOTInter-Departmental Senior Officials' Technical TeamAIndia, Brazil and South Africa Dialogue ForumAIndia, Brazil and South Africa Dialogue ForumAInternational Monetary FundAInternational Organisation for MigrationRAIndian Ocean Rim AssociationDCInter-State Politics and Defence Committee

Joint Commission of Cooperation Joint National Committee

94

<<<

		-	
Μ		I.	
MDGs	Millennium Development Goals	TICAD	Tokyo International Conference on African Development
MENA	Middle East and North Africa		
N.		U	
Ν		UN	United Nations
NAM	Non-Aligned Movement	UNCPD	United Nations Commission on Population and Development
NAASP	New Africa-Asia Strategic Partnership	UNESCO	United Nations Educational, Scientific and Cultural Organisation
NDB	New Development Bank	UNFCCC	United Nations Framework Convention on Climate Change
NDP	National Development Plan	UNGA	United Nations General Assembly
NEPAD	New Partnership for Africa's Development	UNSC	United Nations Security Council
		UNSG	United Nations Secretary-General
0		UNTOC	United Nations Convention against Transnational Organised Crime
OECD	Organisation for Economic Cooperation and Development	UNWTO	United Nations World Trade Organisation
D			
Р		V	
PAP	Pan-African Parliament	14/	
PFMA	Public Finance Management Act	W	
PPP	Public Participation Programme	WEF	World Economic Forum
PSC	Peace and Security Council	WFP	World Food Programme
D		WHA	World Health Assembly
R		WHO	World Health Organisation
RECs	Regional Economic Communities	WIPO	World Intellectual Property Organisation
RISDP	Regional Indicative Strategic Development Plan	WTO	World Trade Organisation
S			
SACOIR	South African Council on International Relations		
SACU	Southern African Customs Union		
SADC	Southern African Development Community		
SADPA	South African Development Partnership Agency		
SDGs	Sustainable Development Goals		
0000			

SOM

Senior Officials' Meeting

95 Annual Performance Plan 2017 – 2018 Department of International Relations and Cooperation

NOTES	
······	